



Bromley Briefings Prison Factfile Autumn 2016

These 'Bromley Briefings' are produced in memory of Keith Bromley, a valued friend of the Prison Reform Trust and allied groups concerned with prisons and human rights. His support for refugees from oppression, victims of torture and the falsely imprisoned made a difference to many people's lives. The Prison Reform Trust is grateful to the Bromley Trust for supporting the production of this briefing.

Contents

Introduction	. 5
The state of our prisons	
Sentencing and the use of custody	. 8
Safety in prisons	. 10
Treatment and conditions.	. 12
Overcrowding and changes to the prison estate	. 14
Prison service resources and staffing	. 15
Private prisons	. 16
People in prison	
Social characteristics of adult prisoners.	. 18
People on remand	. 19
Black and minority ethnic prisoners	. 20
Older people in prison	. 22
Life and indeterminate sentences	. 24
People with learning disabilities and difficulties	. 26
Foreign nationals in prison	. 28
Women in prison.	. 30
Children in prison	. 33
Young adults in prison	. 36
Health in prison	
Drugs and alcohol	. 38
Mental health	. 40
Disability and health	. 41
Rehabilitation and resettlement	
Reoffending	. 44
Purposeful activity	. 45
Resettlement	. 49
Family	. 50
Other UK prison systems	
Scotland	. 52
Northern Ireland	. 55

Introduction

324 people died in prison in the year to September 2016, the highest number on record. A third of these deaths were self-inflicted.

Serious assaults in prison have more than doubled in the last three years.

Nearly half of the adult male prisons inspected in 2015–16 were judged to be failing on safety.

Very few people will have missed the news coverage prompted by these appalling facts over the last year. It is to the new Secretary of State's credit both that she acknowledges her personal accountability for making prisons safe, and that she has found the money for an additional 2,500 prison officers to back that up.

But there are statistics in this regular annual briefing which should cause alarm precisely because they are now so familiar. The UK continues to have the highest rate of imprisonment in western Europe. Sentence lengths in the Crown Court have risen by a scarcely believable 30% over ten years. In just two months in the autumn of this year, an unpredicted rise in the population swallowed up the equivalent of a new prison. Our prison population is nearly twice what it was in 1993.

As a result, overcrowding still cripples the system's ability to provide a decent and constructive public service. This is not just because 20,000 people still share cells designed for fewer occupants, often eating their meals in the same space as the toilet they share. It is also because every day prisoners are bussed around the country to extraordinarily remote locations just to make sure that every last bed space is filled. Inspections regularly find a third or more of prisoners unoccupied during the working day because a prison holds more people than it should. Prisoners progressing well are suddenly told they must move on, regardless of their sentence plan. It is a chaotic, wasteful nonsense, with no regard for the impact on prisoners, their families or the reasonable public demand for lower reoffending rates when prisoners are released.

This is a political not an operational failure, shared by all governments of the last two and a half decades. Three years of austerity have now brutally exposed the system's inherent vulnerability, and a comprehensive strategy to control the demand for prison, and so to end overcrowding, must form part of this government's response.

The components of that strategy are not mysterious:

- Parliament must review the framework for sentencing to custody. Sentence lengths for serious crimes requiring prison can safely be returned to the levels of a decade ago, and the use of pointless short sentences for people who could be safely and more effectively punished in the community must be curtailed;
- The scandal of indeterminate sentenced prisoners held far beyond their "tariff"—the point at
 which the needs of punishment have been served—must finally be tackled, taking the strategic
 advice of the Parole Board chair;
- The use of community based solutions for people who need treatment more than punishment must increase;
- The recall of people to custody on purely administrative grounds and for charges that do not justify a custodial sentence should be abandoned; and
- The structure of custodial sentences should be altered to create an incentive through early release for those prisoners who make constructive use of their time inside.

An uncrowded prison system holding only those who really need to be there, and only for as long as punishment requires, has the potential to deliver the improved resettlement outcomes to which this and many previous governments have aspired. But it seems the "inconvenient truth" that this can only be delivered through sentencing reform is more easily acknowledged after release from the pressure of high office than during it.

This comprehensive annual summary of facts shows how urgently political courage is now required of current as well as former incumbents, and across party lines. The well being of those who work and live in prisons, their families, and of potential future victims, all depend upon it.

THE STATE OF OUR PRISONS

Sentencing and the use of custody

England and Wales have the highest imprisonment rate in Western Europe-locking up 147 people per 100,000 of the population.¹

Between 1993 and 2015 the prison population in England and Wales has nearly doubled—with an extra 41,000 people behind bars.² 89,332 people entered custody in the year to June 2016.³

On 25 November 2016, the prison population in England and Wales was 84,976.4

Prison sentences are continuing to get longer. The average prison sentence is now over four months longer than 10 years ago at 16.4 months. For more serious, indictable offences, the average is now 57.1 months—20 months longer than 10 years ago.⁵

Use of very long determinate sentences has increased dramatically over the last 10 years. More than three times as many people were sentenced to 10 years or more in the 12 months to June 2016 than at the same time in 2006.6

Increasing numbers of people in prison don't know if, or when, they might be released. 11,178 people are currently in prison serving an indeterminate sentence. This compares with fewer than 4,000 in 1998 and 3,000 in 19928, and is more than twice as many people as France, Germany and Italy combined—the highest in Europe by a significant margin.9

According to the National Audit Office, there is no consistent correlation between prison numbers and levels of crime.¹⁰ International comparisons also show there is no consistent link between the two.¹¹

56% of people entering prison on remand awaiting trial in the year to June 2016 were accused of **non-violent offences**—nearly 21,000 people.¹²

Short prison sentences are less effective than community sentences at reducing reoffending.¹³ Despite this, nearly half (47%) of all people entering prison under sentence in the year to June 2016 are serving a sentence of six months or less.¹⁴

Furthermore, the use of community sentences has nearly halved (46%) since 2006—accounting for just 9% of all sentences in the year to June 2016, compared with 14% at the same time in 2006. 15

Anyone leaving custody who has served two days or more is now required to serve a minimum of 12 months under supervision in the community.¹⁶

As a result, the number of people recalled to custody following their release has increased dramatically. The recall population is now 19% higher than when the changes were introduced in February 2015—nearly 1,100 more people.¹⁷

The government has estimated that around 13,000 people will be recalled or committed to custody as a result of these changes - requiring around 600 additional prison places, at a cost of £16m per year.18

7,542 people serving a sentence of less than 12 months have been recalled to prison in the year to June 2016.19

¹ International Centre for Prison Studies website, accessed on 25 November 2016, available at http://www.prisonstudies.org/country/united-kingdom-england-wales 2 Table A1.2, Ministry of Justice (2016) Offender management statistics prison population 2016, London: Ministry of Justice

Table 2.1, Ministry of Justice (2016) Offender management statistics quarterly. April to June 2016, London: Ministry of Justice
 Ministry of Justice (2016) Population and capacity briefing for 25 November 2016, London: Ministry of Justice

⁵ Table Q5.1b, Ministry of Justice (2016) Criminal justice statistics quarterly June 2016, London: Ministry of Justice

⁷ Table 1.1, Ministry of Justice (2016) Offender management statistics quarterly: April to June 2016, London: Ministry of Justice 8 Table 1.8, Home Office (2003) Prison Statistics England and Wales 2002, London: The Stationery Office

⁹ Table 7, Aebi, M., et al. (2016) Council of Europe Annual Penal Statistics, Survey 2014, Strasbourg: Council of Europe 10 National Audit Office (2012) Comparing International Criminal Justice Systems, London: National Audit Office

¹¹ Lappi-Seppälä, T (2015) Why some countries cope with lesser use of imprisonment, available at http://bit.ly/Tapio 12 Table 2.3b, Ministry of Justice (2016) Offender management statistics quarterly: April to June 2016, London: Ministry of Justice

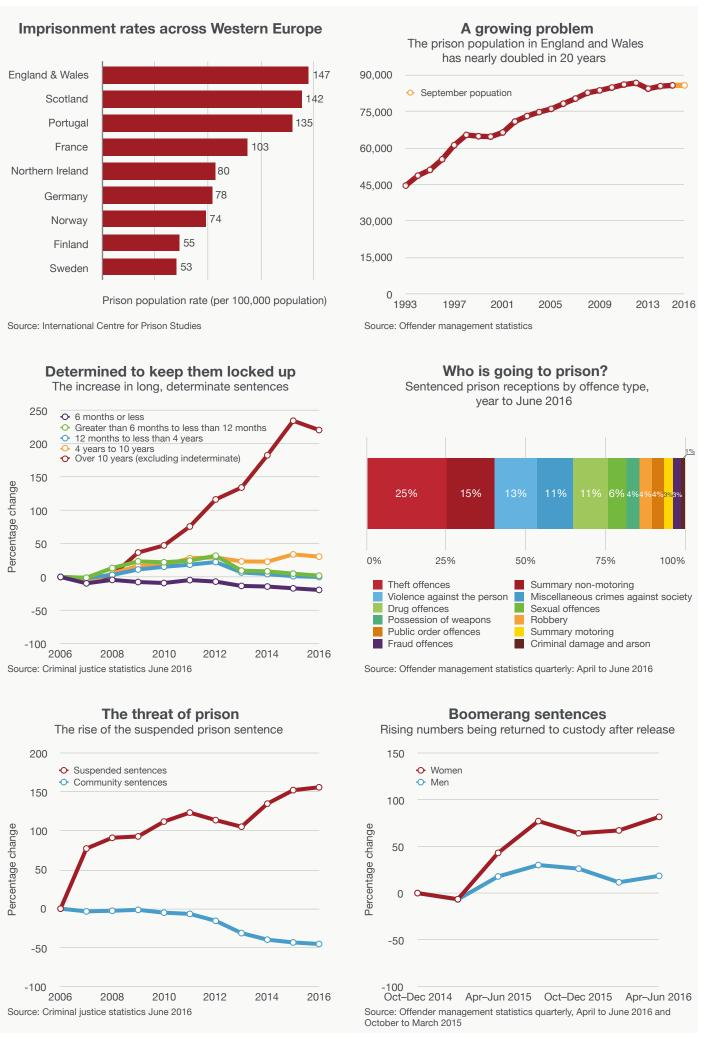
 ¹³ Ministry of Justice (2013) 2013 Compendium of re-offending statistics and analysis, London: Ministry of Justice
 14 Table 2.4a, Ministry of Justice (2016) Offender management statistics quarterly: April to June 2016, London: Ministry of Justice

¹⁵ Table Q5.1b, Ministry of Justice (2016) Criminal justice statistics quarterly June 2016, London: Ministry of Justice

¹⁶ Ministry of Justice (2013) Offender Rehabilitation Bill Impact Assessment, London: Ministry of Justice

¹⁷ Table 1.1, Ministry of Justice (2016) Offender management statistics quarterly: April to June 2016, London: Ministry of Justice 18 Ministry of Justice (2013) Updated Impact Assessment for the Offender Rehabilitation Bill, London: Ministry of Justice

¹⁹ Table 5.2, Ministry of Justice (2016) Offender management statistics quarterly: April to June 2016, London: Ministry of Justice



Safety in prisons

People in prison, prisoners and staff, are much less safe than they were five years ago. More prisoners killed themselves, self-harmed and were victims of assaults.²⁰

324 people died in prison in the year to September 2016, the highest number on record. A third of these deaths were self-inflicted.²¹

There were eight self-inflicted deaths of women in prisons in England and Wales in the year to **September 2016**—the highest number since 2007.²²

There were five homicides in prison in the year to September 2016 and another seven the year before, the highest numbers ever recorded.²³

Serious assaults in prison have more than doubled in the last three years. There were 2,462 serious prisoner on prisoner assaults in the year to June 2016.²⁴

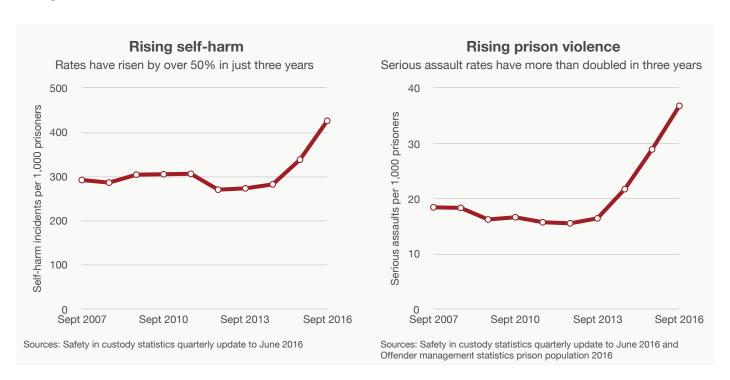
Sexual assaults have more than doubled since 2011. There were 300 recorded assaults in 2015.²⁵

Safety within adult male prisons was not good enough in nearly half of the prisons inspected in 2015–16. More than four in 10 men (42%) and nearly half of women (49%) said they felt unsafe at some point whilst in custody.²⁶

Self-harm

Rates of self-harm are at the highest level ever recorded. There were 36,440 self-harm incidents in the year to June 2016—a 52% rise in just two years.²⁷

A quarter of self-harm incidents occurred within the first month of arriving in a prison -9% were during the first week.28



Tables 1, 3 and 4, Ministry of Justice (2016) Safety in custody statistics quarterly update to June 2016, London: Ministry of Justice

²² Table 2, Ibid. and Corston, J (2007) A report by Baroness Jean Corston of a review of women with particular vulnerabilities in the criminal justice system, London: Home Office

Table 2 and 1.1, Ministry of Justice (2016) Safety in custody statistics quarterly update to June 2016, London: Ministry of Justice.

²⁴ Table 4. Ibid.

²⁵ Table 3.9, Ibid

²⁶ HM Chief Inspector of Prisons (2016) Annual Report 2015–16, London: The Stationery Office

Table 3, Ministry of Justice (2016) Safety in custody statistics quarterly update to June 2016, London: Ministry of Justice

²⁸ Table 2.5. Ibid.

More than one-in-four (28%) self-inflicted deaths in the last five years occurred in the first month of arrival in prison—over half (55%) of these deaths were in the first week.²⁹

Only a third of people who were in custody for the first time said they had access to a Listener and/ or Samaritan phone when they arrived.³⁰

Women accounted for 21% of all incidents of self-harm in the year to June 2016 despite representing just 5% of the total prison population. This has fallen sharply since 2009 when women accounted for nearly half of all incidents, and reflects a sharp rise in incidents amongst men.31

Rates of self-harm amongst men have doubled in the last six years. Whilst rates for women had fallen in recent years, they have once again started to rise and remain significantly higher than for men.³²

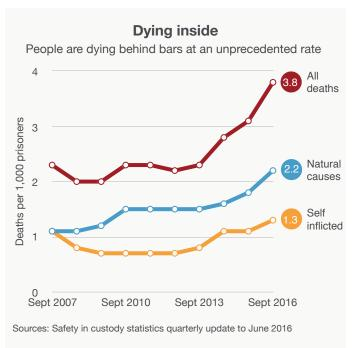
People serving the indeterminate sentence for public protection (IPP) have one of the highest rates of self-harm in prison. For every 1,000 people serving an IPP there were 550 incidents of self-harm. This compares with 324 incidents for people serving a determinate sentence, and is more than twice the rate for people serving life sentences.³³

Deaths in prison

There were 107 self-inflicted deaths in prisons in England and Wales in the year to September 2016, the highest number on record.34 Eight were women—the highest number since 2007, when Baroness Corston published her report following the deaths of six women at HMP Styal within a 13-month period.³⁵

The rate of self-inflicted deaths amongst the prison population is 130 per 100,000 people—amongst the general population it's 10.8 per 100,000 people.³⁶

There were 58 deaths in prison that occurred between June 2013 and January 2016, where the prisoner was known, or strongly suspected, to have been using new psychoactive substances (NPS) before their death. 39 of these were self-inflicted.³⁷



Rates of deaths from natural causes have doubled in only eight years. 179 people died of natural causes in the year to September 2016, a 17% rise on the previous year.³⁸

The average age of people dying from natural causes in prison between 2007 and 2010 was 56 years old.39

Incidents in prison

The National Tactical Response Group, a specialist unit assisting in safely managing and resolving serious incidents in prisons responded to over 400 incidents in the first eight months of **2016**—more than the whole of 2015.⁴⁰

Emergency services were called out more than 26,600 times to incidents in UK prisons in 2015.41

There were 1,935 fires in 2015—an average of more than 160 a month.42

²⁹ Table 1.7, Ibid.

³⁰ HM Inspectorate of Prisons (2016) Life in prison: The first 24 hours in prison, London: HMIP

Table 3, Ministry of Justice (2016) Safety in custody statistics quarterly update to June 2016, London: Ministry of Justice 32 Ihid

³³ Table 2.6, Ibid. and Tables A1.1 and A1.14, Ministry of Justice (2015) Offender management statistics prison population 2015, London: Ministry of Justice

³⁴ Table 1 and 1.1, Ministry of Justice (2016) Safety in custody statistics quarterly update to June 2016, London: Ministry of Justice 35 Table 2, Ibid. and Corston, J (2007) A report by Baroness Jean Corston of a review of women with particular vulnerabilities in the criminal justice system, London: Home Office

³⁶ Table 2, Ministry of Justice (2016) Safety in custody statistics quarterly update to June 2016, London: Ministry of Justice and Office for National Statistics (2016) Suicides in the United Kingdom: 2014 Registrations, Newport: Office for National Statistics
37 Newcomen, N. (2016) Prisons and Probation Ombudsman speech to the NOMS learning day on New Psychoactive Substances (NPS), available at

http://www.ppo.gov.uk/wp-content/uploads/2016/09/PPO_NPS-speech-Newbold-Revel-23.09.16.pdf

38 Table 2, Ministry of Justice (2016) Safety in custody statistics quarterly update to June 2016, London: Ministry of Justice

39 Prisons and Probation Ombudsman (2012) Learning from PPO investigations: Natural cause deaths in prison custody 2007-2010, London: Prisons and Probation Ombudsman

⁴⁰ House of Commons written question 45566, 16 September 2016 and House of Commons written question 19422, 21 December 2015 41 Titheradge, N. (2016) BBC News, 'Emergency services called out to prison incidents 'every 20 minutes', available at http://www.bbc.co.uk/news/uk-36259747

⁴² House of Commons written question 26250, 11 February 2016

Treatment and conditions

The performance of more than a quarter (26%) of prisons is rated "of concern" or "of serious concern"—double the proportion three years ago. 43

The number of prisons rated "exceptional" has plummeted from 43 in 2011–12 to only eight in 2015-16.44

Only two in five men said that they had been given information explaining what would happen to them when they first arrived in prison.⁴⁵

Three-quarters of people told inspectors that most staff treated them with respect. Good relationships between staff and prisoners have mitigated the worst effects of problems elsewhere.⁴⁶

Only one in seven people said they spent 10 hours or more out of their cell each day.⁴⁷

Nearly one in three people (31%) held in a local prison said they spent less than two hours out of their cell each day. 48 People are sent to a local prison when they are first remanded or sentenced to custody and when they are approaching release.

In most prisons people are only able to spend 30 minutes outside a day. In some prisons, men had to choose whether to go outside or undertake other essential activities, such as collect shop orders or medication.49

Most people are locked up for the night at 6.30pm - often even earlier during weekends. This means some prisoners (especially those in full-time employment) were unable to shower every day. Some also struggled to telephone their families and friends.⁵⁰

The number of people on the basic level of the incentives and earned privileges scheme increased by over a third (34%) in the last year—yet the prison population has risen by 1% during the same period.⁵¹

Nearly 5% of people in prison are on basic.⁵² Prisons are required to provide "access to the safe, legal and decent requirement of a regime on normal location." However, inspectors have consistently found that the treatment of people on the basic regime is overly-punitive, including being held in conditions like segregation units, but without the same safeguards.⁵³

Inspectors found that regimes were inadequate in two-thirds of segregation units inspected - most people were locked up for more than 22 hours a day with nothing meaningful to occupy them. Access to showers and telephone calls was minimal and sometimes restricted further as a punishment for minor rule breaking.⁵⁴

Research on segregation has established that it is harmful to health and wellbeing. Over half of segregated prisoners interviewed said they had problems with three or more of the following: anger, anxiety, insomnia, depression, difficulty in concentration, and self-harm.⁵⁵

During the first three months of 2014 almost one in ten people in segregation units had spent longer than 84 days there. One in five had spent between 14 and 42 days; and 71% had been segregated for less than 14 days.56

⁴³ National Offender Management Service (2016) Prison annual performance ratings 2015/16, London: Ministry of Justice and Prison annual performance ratings 2012/13 44 National Offender Management Service (2016) Prison annual performance ratings 2015/16, London: Ministry of Justice and Prison annual performance ratings 2011/12

⁴⁵ HM Inspectorate of Prisons (2016) Life in prison: The first 24 hours in prison, London: HMIP 46 HM Chief Inspector of Prisons (2016) Annual Report 2015–16, London: The Stationery Office 47 Ibid.

⁴⁹ Ibid.

⁵⁰ HM Chief Inspector of Prisons (2015) Annual Report 2014–15, London: The Stationery Office

⁵¹ Table 5.1, Ministry of Justice (2016) Prison performance statistics 2015 to 2016, London: Ministry of Justice 52 Table 5.2, Ibid.

⁵³ National Offender Management Service (2015) Incentives and earned privileges PSI 30/2013, London: Ministry of Justice: HM Chief Inspector of Prisons (2016) Annual Report 2015–16. London: The Stationery Office and HM Chief Inspector of Prisons (2015) Annual Report 2014–15, London: The Stationery Office

⁵⁴ HM Chief Inspector of Prisons (2016) Annual Report 2015-16, London: The Stationery Office

⁵⁵ Shalev, S and Edgar, K (2016) Deep Custody: Segregation units and close supervision centres in England and Wales, London: Prison Reform Trust

⁵⁶ Ibid.

Nearly two-fifths, 19 out of a total of 50 people, had deliberately engineered a move to the segregation unit. Reasons included trying to transfer to a different prison, evading a debt, or getting away from drugs or violence on the wings.⁵⁷

If a person has a request or concern they can raise it through the application process. It is a means of dealing with routine issues before they escalate into formal complaints. However, inspectors found that the applications process continued to be poor—only half (52%) of prisoners felt that their applications were dealt with fairly.⁵⁸

If a person is not happy with the outcome of their application they can make an internal complaint. However, just over half (54%) said that it was easy to make a complaint and only 30% felt their complaints were dealt with fairly.⁵⁹

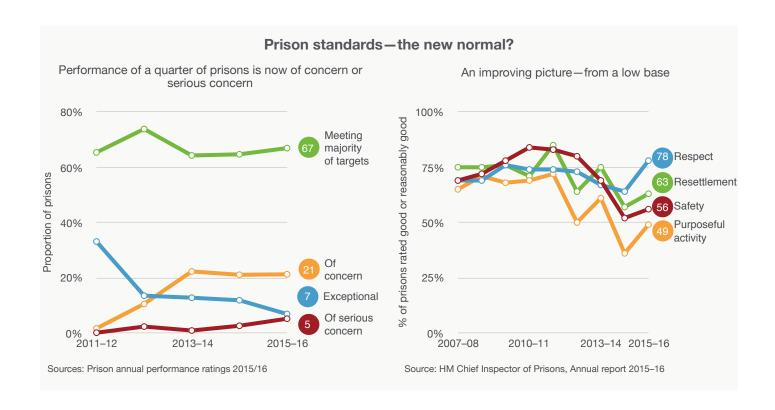
The Prisons and Probation Ombudsman provides the last means of redress in the formal complaints process.

The number of complaints upheld by the Prisons and Probation Ombudsman is rising. Only a quarter (26%) of complaints were upheld in 2011–12, compared to 40% last year.⁶⁰

The Ombudsman reported that this high uphold rate "not only reflects high numbers of cases where prisons simply got things wrong but also indicates poor complaints handling at a local level".⁶¹

Complaints from high security prisons accounted for 30% of completed investigations, despite high security prisoners making up only 7% of the male prison population.⁶²

The daily prison food budget within public sector prisons for 2014–15 was £2.02 per person.63



⁵⁷ Ibio

⁵⁸ HM Chief Inspector of Prisons (2016) Annual Report 2015–16, London: The Stationery Office

⁵⁹ Ibio

⁶⁰ Prisons and Probation Ombudsman (2016) Annual report 2015–16, London: PPO and Prisons and Probation Ombudsman (20112) Annual report 2011–12, London: PPO

⁶¹ Prisons and Probation Ombudsman (2016) Annual report 2015–16, London: PPO

⁶² Prisons and Probation Ombudsman (2016) Annual report 2015–16, London: PPO 63 Ministry of Justice (2015) Freedom of Information request FOI 96015, available at

⁶³ Ministry of Justice (2015) Freedom of Information request FOI 96015, available at https://www.gov.uk/government/uploads/system/uploads/attachment_data/file/438939/daily-food-allowance-per-prisoner.doc

Overcrowding and changes to the prison estate

Overcrowding

Prison overcrowding is defined by the prison service as a prison containing more prisoners than the establishment's Certified Normal Accommodation (CNA). CNA represents "the good, decent standard of accommodation that the [prison] service aspires to provide all prisoners."64

The prison system as a whole has been overcrowded in every year since 1994.65 Overcrowding affects whether activities, staff and other resources are available to reduce risk of reoffending.

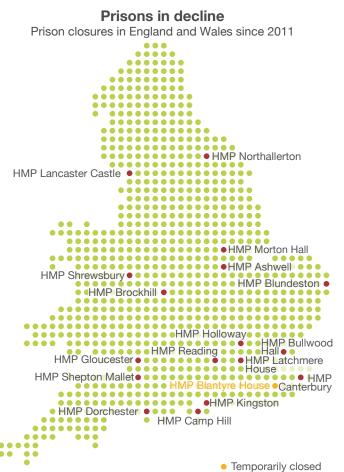
At the end of October 2016, 77 of the 117 prisons in England and Wales were overcrowded - holding 9,762 people more than they were designed to.66

20,995 people were held in overcrowded accommodation on average in 2015–16 – nearly a quarter of the prison population. The majority were doubling up in cells designed for one.⁶⁷

This level of overcrowding has remained broadly unchanged for the last 12 years.⁶⁸

Overcrowding remains a significant problem. Particularly in local and category C training prisons, where most prisoners are held.69

Nearly half (49%) of male local prisons are overcrowded.⁷⁰



Changes to the prison estate

£1.3bn has been announced to invest in reforming and modernising the prison estate. The government has committed to build nine new prisons, five of these by 2020.71

A new 2,106 place prison in Wrexham, North Wales is currently under construction and is scheduled to open from early 201772 at a cost of £212m.73

Eighteen prisons have closed since 2011 and a further two have transferred to the private sector.74

Following the closure of HMP Holloway this year there is now no prison for women in London. Women are now sent 23 miles away to HMP Bronzefield in Surrey; 19 miles away to HMP Downview on the Surrey border; over 90 miles to HMP Peterborough or even further afield.⁷⁵

A further 78 places have been opened at HMP Eastwood Park in Kent.⁷⁶

⁶⁴ HM Prison Service (2001) Prison Service Order 1900 - Certified Prisoner Accommodation, London: HMPS

 ⁶⁵ Home Office (1999) Digest 4: Information on the criminal justice system in England and Wales, London: Home Office
 66 Ministry of Justice (2016) Monthly population bulletin October 2016, London: Ministry of Justice

⁶⁷ Table 2.2, Table 2.3, and Table 2.4, Ministry of Justice (2016) Annual NOMS Digest 2015/2016, London: Ministry of Justice

⁶⁸ Table 2.2, Ibid.

⁶⁹ HM Chief Inspector of Prisons (2016) Annual Report 2015–16. London: The Stationery Office

⁷⁰ Table 3, Ministry of Justice (2016) Annual NOMS Digest 2015/2016, London: Ministry of Justice

⁷¹ HM Treasury (2015) Spending review and autumn statement 2015, London: HM Stationery Office
72 National Offender Management Service (2016) Annual report and accounts 2015–16, London: HM Stationery Office
73 HM Treasury (2015) Spending review and autumn statement 2015, London: HM Stationery Office

⁷⁴ Figure 5, National Audit Office (2013) Managing the prison estate, London: The Stationery Office and Table 1.19, Ministry of Justice (2014) Safety in custody statistics quarterly Update to March 2014, London: Ministry of Justice

⁷⁵ National Offender Management Service (2016) Annual report and accounts 2015-16, London: HM Stationery Office

⁷⁶ Ibid.

Prison service resources and staffing

Resources

The National Offender Management Service (NOMS) has reduced its budget by nearly a quarter since 2010-11. Between 2010-11 and 2014-15 it delivered cumulative savings of £900m.77

NOMS had a savings target of a further £91m for 2015–16.78 However they failed to meet this, spending £210m more than the year before. This was mostly due to increased costs in staffing for the National Probation Service, new facilities management contracts and Community Rehabilitation Company contracts.⁷⁹

The cost of a prison place reduced by 20% between 2009–10 and 2015–16. The average annual overall cost of a prison place in England and Wales is now £35,182.80

Staffing

There are now fewer staff looking after more prisoners. The number of frontline operational staff employed in the public prison estate has fallen by over a quarter (26%) in the last six years -6,335 fewer staff looking after 450 more people. There are over 500 fewer staff in the last year alone.81

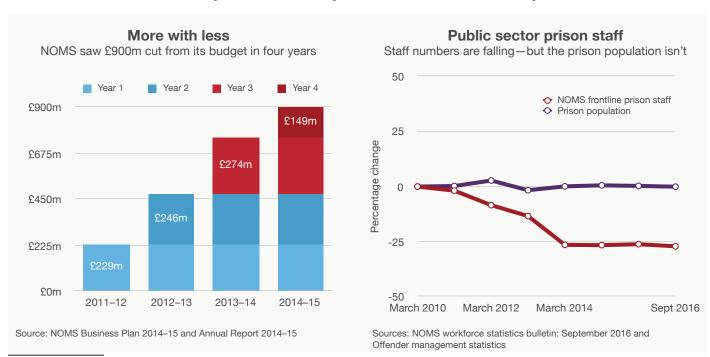
There is currently an overall shortfall of 800 frontline operational staff against target 'Benchmark' numbers.82 The government has committed to recruit a further 2,500 additional officers by 2018.83

13.5% of frontline operational staff appointed in 2014–15 quit within their first year.84

Staff shortages have required the use of detached duty. During June 2015, there were 270 people redeployed to a different prison to ensure that there was a safe number of staff.85

Prisons are faced with high sickness levels amongst staff. In 2015–16 the average number of working days lost to sickness absence was 10.4 days, a rise from 9.8 days in 2011-12.86

Assaults on staff have risen by 43% in the last year alone—with 5,954 in the year to June 2016.87



⁷⁷ National Offender Management Service (2016) Annual Report and Accounts 2015/16, London: The Stationery Office

78 House of Commons written question 5958, 14 July 2015
 79 National Offender Management Service (2016) Annual Report and Accounts 2015/16, London: The Stationery Office

- 82 Ministry of Justice (2016) National Offender Management Service workforce statistics: September 2016, London: Ministry of Justice
- 83 Ministry of Justice (2016) Prison safety and reform, London: Ministry of Justice
- 84 Ministry of Justice (2016) National Offender Management Service workforce statistics: September 2016, London: Ministry of Justice

⁸⁰ Table 1, Ministry of Justice (2016) Costs per place and costs per prisoner by individual establishment 2015 to 2016 tables, London: Ministry of Justice and Table 42, Ministry of Justice (2011) National Offender Management Service Annual Report 2009/10: Management Information Addendum, London: Ministry of Justice

⁸¹ Ministry of Justice (2016) National Offender Management Service workforce statistics: September 2016, London: Ministry of Justice and Table 1.1a, Ministry of Justice (2010) Offender management statistics quarterly bulletin April to June 2010, London: Ministry of Justice and Table 1.1, Ministry of Justice (2016) Offender management statistics quarterly: April to June 2016, London: Ministry of Justice

 ⁸⁵ House of Commons written question 10508, 12 October 2015
 86 National Offender Management Service (2016) Annual report and accounts 2015–16, London: HM Stationery Office

⁸⁷ Table 4, Ministry of Justice (2016) Safety in custody statistics quarterly update to June 2016, London: Ministry of Justice

Private prisons

The UK has the most privatised prison system in Europe. In England and Wales there were 15,992 people (19% of the prisoner population) held in private prisons as at 28 October 2016.88

There are a total of 14 private prisons in England and Wales—they are contracted to three companies.89

10 of these are currently financed, designed, built and operated by the private sector on contracts of 25 years or more. Contracts for Doncaster, Birmingham, Oakwood and Northumberland are for 15 years each.90

In 2015–16 the overall cost of private prisons was £508.4m – £10.5m more than the year before. 91

A total of £2.7m has been levied from eight private prisons for breach of contract since 2010—there were 100 separate instances of breach.92

The National Offender Management Service (NOMS) hopes to deliver ongoing annual savings of £306m (15%) in public sector prisons through contracting works and facilities management services in public prisons.93 Five year contracts totalling nearly £470m have been awarded to Carillion and Amey.94

However, concerns have been raised about performance by Carillion—with long delays in repair and maintenance work, and shortages of toothbrushes, towels and soap cited by Independent Monitoring Boards.95

Private prisons in England and Wales

HMP Northumberland • HMP Dovegate HMP Oakwood HMP Peterborough HMP Birmingham HMP Rye Hill HMP Parce HMP Thameside • HMP Bronzefield ••••••• **KEY** G4S Serco Sodexo

Performance

National Offender Management System prison ratings 2015–16

Prison	Rating
Altcourse	3
Ashfield	3
Birmingham	3
Bronzefield	3
Doncaster	1
Dovegate	2
Forest Bank	3
Lowdham Grange	3
Northumberland	2
Oakwood	3
Parc	3
Peterborough (Female)	3
Peterborough (Male)	3
Rye Hill	3
Thameside	3

Rating 4—Exceptional performance

Rating 3—Meeting the majority of targets

Rating 2—Overall performance is of concern

Red—worse than previous year

89 National Offender Management Service (2015) Prison and probation performance statistics 2014 to 2015, Management information addendum dataset, London: Ministry of Justice 90 Hansard HC, 4 December 2013, c719W

⁸⁸ Ministry of Justice (2016) Prison population monthly bulletin October 2016, London: Ministry of Justice

⁹¹ Table 3, Ministry of Justice (2016) Costs per prison place and cost per prisoner by individual prison establishment 2015 to 2016 tables, Prison performance statistics 2015 to 2016, London: Ministry of Justice and Table 3, Costs per prison place and cost per prisoner by individual prison establishment 2014 to 2015: restated tables

Note: The unit costs of private and public prisons are not directly comparable because of different methods of financing and scope. 92 Mason, R (2016) The Guardian, 'G4S fined 100 times since 2010 for breaching prison contracts', available at

https://www.theguardian.com/society/2016/apr/15/q4s-fined-100-times-since-2010-prison-contracts 93 National Offender Management Service (2014) Business Plan 2014-2015, London: Ministry of Justice

⁹⁴ Gov.uk Contract finder website, accessed on 16 September 2015, available at https://www.contractsfinder.service.gov.uk/Search

⁹⁵ Ford, R. (2016) The Times, 'Jail rejects inmates after blunders by repair firm on £200m contract' available at http://www.thetimes.co.uk/article/jail-rejects-inmates-after-blunders-by-repair-firm-on-200m-contract-qcmxwg6mc

PEOPLE IN PRISON

Social characteristics of adult prisoners

Characteristic	Prison population	General population
Taken into care as a child	24% (31% for women, 24% for men)	2%
Experienced abuse as a child	29% (53% for women, 27% for men)	20%
Observed violence in the home as a child	41% (50% for women, 40% for men)	14%
Regularly truant from school	59%	5.2% (England) and 4.8% (Wales)
Expelled or permanently excluded from school	42% (32% for women, 43% for men)	In 2005 >1% of school pupils were permanently excluded (England)
No qualifications	47%	15% of working age population
Unemployed in the four weeks before custody	68% (81% for women, 67% for men)	7.7% of the economically active population are unemployed
Never had a job	13%	3.9%
Homeless before entering custody	15%	4% have been homeless or in temporary accommodation
Have children under the age of 18	54%	Approximately 27% of the over 18 population*
Are young fathers (aged 18–20)	19%	4%
Have symptoms indicative of psychosis	16% (25% for women, 15% for men)	4%
Identified as suffering from both anxiety and depression	25% (49% for women, 23% for men)	15%
Have attempted suicide at some point	46% for women, 21% for men	6%
Have ever used Class A drugs	64%	13%
Drank alcohol every day in the four weeks before custody	22%	16% of men and 10% of women reported drinking on a daily basis

Prison population data taken from Results from the Ministry of Justice Surveying Prisoner Crime Reduction (SPCR) survey published in:

Ministry of Justice (2012) Prisoners' childhood and family backgrounds, London: Ministry of Justice

Ministry of Justice (2012) The pre-custody employment, training and education status of newly sentenced prisoners, London: Ministry of Justice

Ministry of Justice (2012) Accommodation, homelessness and reoffending of prisoners, London: Ministry of Justice

Ministry of Justice (2012) Estimating the prevalence of disability amongst prisoners, London: Ministry of Justice

Ministry of Justice (2010) Compendium of reoffending statistics, London: Ministry of Justice

General population data taken from:

Ministry of Justice (2012) Prisoners' childhood and family backgrounds, London: Ministry of Justice

Harker, L. et al. (2013) How safe are our children, London: NSPCC

Department for Education (2013) Pupil absence in schools in England, including pupil characteristics, London: DfE

Welsh Government (2013) Absenteeism by Pupil Characteristics 2011/12, Cardiff: Welsh Government

Ministry of Justice (2012) The pre-custody employment, training and education status of newly sentenced prisoners, London: Ministry of Justice

Office for National Statistics (2013) Labour Market Statistics, September 2013, London: ONS

Table KS611EW, Office for National Statistics (2012) 2011 Census, London: ONS

Ministry of Justice (2012) Accommodation, homelessness and reoffending of prisoners, London: Ministry of Justice

Wiles, N. et al. (2006) Self-reported psychotic symptoms in the general population, The British Journal of Psychiatry, 188: 519-526

Light, M., et al. (2013) Gender differences in substance misuse and mental health amongst prisoners, London: Ministry of Justice

*This figure has been extrapolated using data from Table 1, ONS (2013) Families and Households, 2012 and Table 1 (Reference Tables), ONS (2013) Population Estimates for UK, England and Wales, Scotland and Northern Ireland - Mid 2012.

People on remand

For many people, their first experience of prison is on remand. This might be ahead of their trial, or whilst they are awaiting sentencing having been found guilty.

People remanded to custody to await trial are innocent until proven guilty. 37,002 people were sent to prison before their trial in the year to June 2016.96

More than half (56%) of people entering prison on remand awaiting trial are accused of non-violent offences—17% were for theft offences, and 10% for drug offences.⁹⁷

People may also be remanded to custody after they have been found guilty, but are yet to be sentenced. 23,066 people were remanded into prison awaiting sentence in the year to June 2016.98

People on remand currently make up 11% of the total prison population—9,288 people. The majority are awaiting trial (68%), whilst the rest await sentencing.99

More than one in ten people (10,631) remanded in custody during the year to June 2016 were subsequently acquitted. A further 15% of people (14,378) received a non-custodial sentence. 100

People spend an average of just over 10 weeks in custody whilst on remand.¹⁰¹ However, some may be held considerably longer.

Remand prisoners receive no financial help from the prison service at the point of release. Those acquitted receive no compensation.

Treatment and conditions

Two in every five self-inflicted deaths in 2015 were by prisoners held on remand. 102

In prison inspectorate surveys, just under half (47%) of remand prisoners concerned about bail said they had found it difficult to get bail information. 103

High rates of both unconvicted (40%) and unsentenced (37%) people on remand reported to inspectors that they were not involved in any purposeful activity within the prison.¹⁰⁴

Children on remand

Use of remand for children has plummeted in the last eight years—the average number of children on remand is 62% lower than its peak in 2007. 105

On average 240 children were in held in prison on remand in 2015. They account for just under a quarter (23%) of the children in prison—this has remained roughly the same over the last eight years.106

Nearly a third (32%) of children remanded into custody were subsequently acquitted in 2015—a further third (34%) were given a non-custodial sentence.107

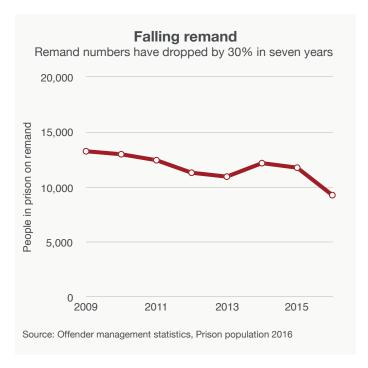


Table 2.3a, Ministry of Justice (2016) Offender management statistics quarterly: April to June 2016, London: Ministry of Justice

⁹⁷ Table 2.3b. Ibid.

⁹⁸ Table 2.3a, Ibid.

⁹⁹ Table A1.1, Ministry of Justice (2016) Offender management statistics prison population 2016, London: Ministry of Justice 100 Table Q4.4, Ministry of Justice (2016) Criminal justice statistics quarterly: June 2016, London: Ministry of Justice

¹⁰¹ Ministry of Justice (2015) Deposited paper DEP2015-0181, London: House of Commons Library

¹⁰² Table 1.8, Ministry of Justice (2016) Safety in custody statistics quarterly update to December 2015, London: Ministry of Justice 103 HM Inspectorate of Prisons (2012) Remand prisoners, a thematic review, London: The Stationery Office

¹⁰⁵ Table 6.2, Ministry of Justice (2016) Youth justice statistics 2014/15, London: Ministry of Justice

¹⁰⁷ Table 6.5a, Ibid.

Black and minority ethnic prisoners

26% of the prison population, 22,236 people, are from a minority ethnic group. 108 This compares to 14% of the general population.¹⁰⁹

12% of British prisoners are black and 8% are Asian. 110 For black Britons this is four times higher than the 3% of the general population they represent.¹¹¹

Analysis conducted for the Lammy Review found a clear direct association between ethnic group and the odds of receiving a custodial sentence. With black people 53%, Asian 55%, and other ethnic groups 81% more likely to be sent to prison for an indictable offence at the Crown Court, even when factoring in higher not-guilty plea rates.112

The number of people in prison of mixed ethnicity has nearly doubled since 2004 and there are nearly 80% more Asian people in prison—during the same period the number of white people in prison increased by 22%.¹¹³

Whilst the number of black people in prison rose by 4% over the same period, numbers have been falling steadily, dropping 17% since 2008.¹¹⁴

Black men are 26% more likely than white men to be remanded in custody. They are also nearly 60% more likely to plead not guilty.¹¹⁵

The number of white people sentenced for drug offences fell by 20% between 2010 and 2014—for black people the number fell by only 10%.¹¹⁶

Muslim prisoners

The number of Muslim prisoners has more than doubled over the past 14 years. In 2002 there were 5,502 Muslims in prison, by 2016 this had risen to 12,663. They now account for 15% of the prison population.¹¹⁷

Muslims in prison are far from being a homogeneous group. Some were born into Muslim families, and others have converted. 41% are Asian, 31% are black, 14% are white and 8% are mixed. 118

Only one per cent of Muslims in prison are currently there for terrorism related offences.¹¹⁹

Despite this they make up half of all people held in close supervision centres (CSCs) –25 of 50 people. CSCs are designed to manage highly disruptive and high risk prisoners who have demonstrated violent and/or highly disruptive behaviour. 120

Treatment and conditions

Black and minority ethnic (BME) and Muslim prisoners often report more negatively about their experience in prison and relationships with staff. Fewer said they felt safe on their first night or at the time of the inspectorate's survey; fewer had a member of staff they could turn to for help, fewer said staff treated them with respect, and more said they had been victimised by staff.¹²¹

A disproportionate number of black people in prison are held in segregation, and held there for long periods. Between January to March 2014 they accounted for 15.5% of people in segregation and 18.5% of those segregated for longer than 85 days, but only 12.6% of the prison population. 122

108 Table 1.4, Ministry of Justice (2016) Offender management statistics quarterly: April to June 2016, London: Ministry of Justice

¹⁰⁹ Table A3.5.2, Equality and Human Rights Commission (2010) How fair is Britain? Equality, Human Rights and Good Relations in 2010, London: Equality and Human Rights Commission 110 Table 1.4, Ministry of Justice (2016) Offender management statistics quarterly: April to June 2016, London: Ministry of Justice 111 Table 4, Office for National Statistics (2011) Population Estimates by Ethnic Group 2002–2009, London: Office for National Statistics 112 Hopkins, K., et al. (2016) Associations between ethnic background and being sentenced to prison in the Crown Court in England and Wales in 2015, London: Ministry of Justice 112 Table 4.1 Ministry of Justice (2016) Office for National Statistics (2017) Population Estimates by Ethnic Group 2002–2009, London: Office for National Statistics 112 Hopkins, K., et al. (2016) Associations between ethnic background and being sentenced to prison in the Crown Court in England and Wales in 2015, London: Ministry of Justice 112 Table 4.1 Ministry of Justice (2016) Office for National Statistics (2017) Population Estimates by Ethnic Group 2002–2009, London: Ministry of Justice 112 Table 4.1 Ministry of Justice (2016) Office for National Statistics (2017) Population Estimates by Ethnic Group 2002–2009, London: Ministry of Justice 112 Table 4.1 Ministry of Justice (2016) Office for National Statistics (2017) Population Estimates by Ethnic Statistics (2017) Po

¹¹³ Table A1.9, Ministry of Justice (2016) Offender management statistics prison population 2016, London: Ministry of Justice

¹¹⁵ Table 5.3, Uhrig, N. (2016) Black, Asian and minority ethnic disproportionality in the criminal justice system in England and Wales, London: Ministry of Justice (2015) Statistics on Race and the Criminal Justice System 2014, London: Ministry of Justice

¹¹⁷ Table Á1.10, Offender management statistics prison population 2016, London: Ministry of Justice 118 Table A1.12, Ministry of Justice (2014) Offender management statistics annual tables 2013, London: Ministry of Justice

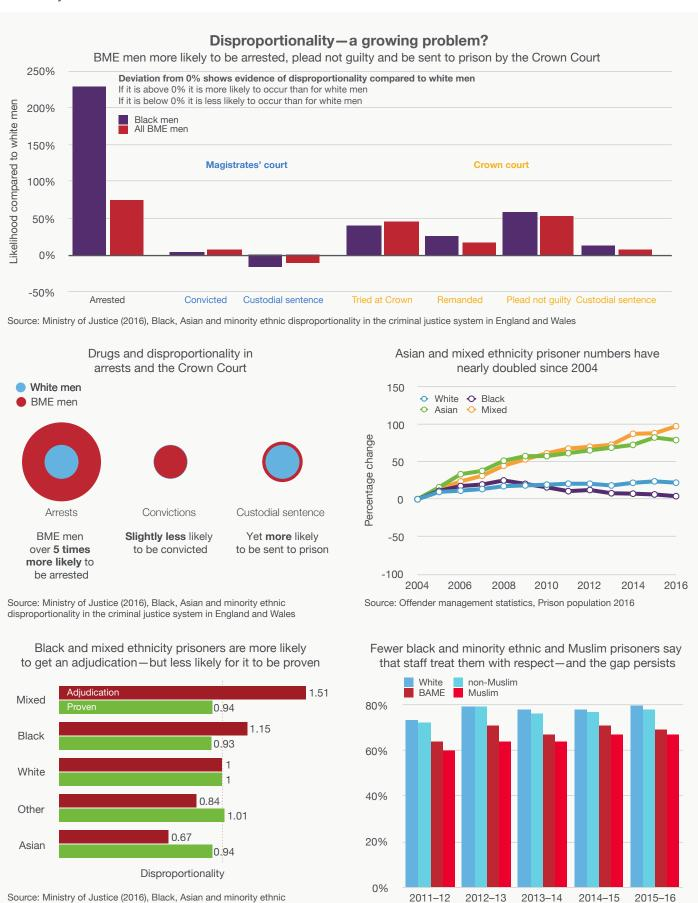
¹¹⁹ Home Office (2016) Operation of police powers under the Terrorism Act 2000, financial year ending March 2016, London: Home Office and Table 7, Allen, G. and Dempsey, N. (2016) Prison population statistics, House of Commons Library briefing paper, London: House of Commons Library

¹²⁰ Shalev, S. and Edgar, K. (2015) Deep custody: Segregation units and close supervision centres in England and Wales, London: Prison Reform Trust 121 HM Chief Inspector of Prisons (2016) Annual Report 2015–16, London: The Stationery Office

¹²² Shalev, S. and Edgar, K. (2015) Deep custody: Segregation units and close supervision centres in England and Wales, London: Prison Reform Trust and data provided by NOMS

Gypsy, Roma and Traveller prisoners

5% of prisoners say they are Gypsy, Romany or Traveller, compared to an estimated 0.1% of the general population in England. 123 However, "there is evidence of a possible reluctance by many prisoners to identify themselves as such."124



¹²³ HM Chief Inspector of Prisons (2016) Annual Report 2015–16, London: The Stationery Office and Irish Traveller Movement in Britain (2013) Gypsy and Traveller population in England and the 2011 Census, London: ITMB and Office for National Statistics (2013) Annual Mid-year Population Estimates, 2011 and 2012, London: ONS 124 Department for Communities and Local Government (2012), Progress report by the ministerial working group on tackling inequalities experienced by Gypsies and Travellers, London: CLG

Sources: HM Chief Inspector of Prisons Annual Reports

disproportionality in the criminal justice system in England and Wales

Older people in prison

Older prisoners can be split into four main profiles, each with different needs:

Repeat prisoners. People in and out of prison for less serious offences and have returned to prison at an older age.

Grown old in prison. People sentenced for a long sentence prior to the age of 50 and have grown old in prison.

Short-term, first-time prisoners. People sentenced to prison for the first time for a short sentence.

Long-term, first-time prisoners. People sentenced to prison for the first time for a long sentence, possibly for historic sexual or violent offences.

Many experience chronic health problems prior to or during imprisonment as a result of poverty, poor diet, inadequate access to healthcare, alcoholism, smoking and other substance abuse. The psychological strains of prison life can further accelerate the ageing process.

The Prison Reform Trust, along with HMCIP, Age UK and other organisations has called for a national strategy for work with older people in prison¹²⁵, something the Justice Committee agreed with and has stated: "It is inconsistent for the Ministry of Justice to recognise both the growth in the older prisoner population and the severity of their needs and not to articulate a strategy to properly account for this."126

The Care Act means that local authorities now have a duty to assess and give care and support to people who meet the threshold for care and are in prisons and probation hostels in their area. However inspectors found that in many prisons too little had been done to prepare and plan for these new arrangements.

With prison sentences getting longer, people are growing old behind bars. People aged 60 and over are the fastest growing age group in the prison estate. There are now nearly triple the number there were 14 years ago. 127

15% of the prison population are aged 50 or over — 12,710 people. Of these 3,051 are in their 60s and a further 1,409 people are 70 or older. 128

On 30 June 2015 there were 134 people in prison aged 80 and over. 123 were sentenced when they were over the age of 70.129

42% of men in prison aged over 50 have been convicted of sex offences. The next highest offence category is violence against the person (25%) followed by drug offences (11%).¹³⁰

Over a quarter (27%) of people serving indeterminate sentences are aged 50 or over. 2,257 people were serving life sentences and a further 816 were serving an Indeterminate Sentence for Public Protection (IPP).¹³¹

Treatment and conditions

As the prison population ages, more people will die of natural causes whilst in prison. 113 people aged 50 or over died of natural causes whilst in prison in 2015 - more than double the number a decade ago.132

Six out of 10 older prisoners (59%) report having a long-standing illness or disability. This compares with just over a guarter (27%) of younger prisoners. 133

¹²⁵ Prison Reform Trust and Restore Support Network (2016) Social care or systematic neglect: Older people on release from prison, London: Prison Reform Trust 126 House of Commons Justice Committee (2013) Older Prisoners, London: HM Stationery Office.

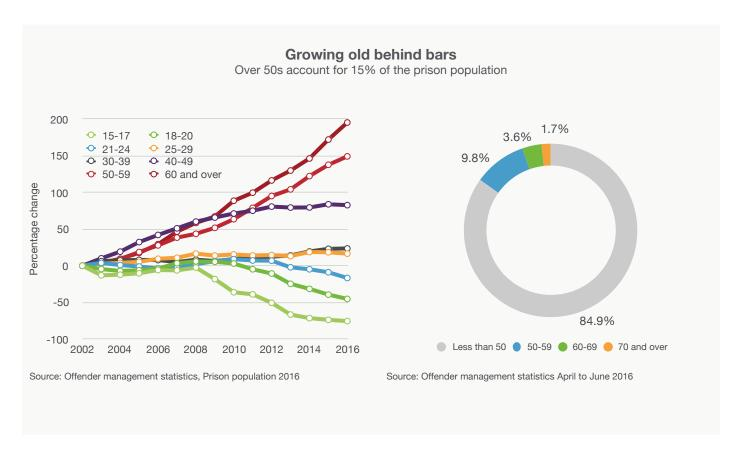
¹²⁷ Table A1.7, Ministry of Justice (2016) Offender management statistics prison population 2016, London: Ministry of Justice

¹²⁹ House of Lords written question HL1895, 16 September 2015 and HL2447, 14 October 2015

¹³⁰ Table A1.4, Ministry of Justice (2014) Offender management statistics annual tables 2013, London: Ministry of Justice

¹³¹ Table A1.16, Ministry of Justice (2016) Offender management statistics prison population 2016, London: Ministry of Justice 132 Table 1.3, Ministry of Justice (2016) Safety in custody statistics quarterly update to June 2016, London: Ministry of Justice

¹³³ Omolade, S. (2014) The needs and characteristics of older prisoners: Results from the Surveying Prisoner Crime Reduction (SPCR) survey, London: Ministry of Justice



People aged 50 or older are more likely to say they had been victimised because of their disability, medication, age or the nature of their offence. However they are more positive than younger people about most aspects of prison life.¹³⁴

Older prisoners interviewed on entering prison for the first time often suffered from 'entry shock'. This was made worse by a lack of information and an unfamiliarity with prison regimes and expectations. Delays in accessing health care and receiving medication were a particular cause of concern. 135

Resettlement

Our 2010 report, Doing Time found that 59 out of 92 prisons had nothing specific in place to support the resettlement needs of this group. 136

A National Institute for Health Research study found that release planning for older prisoners was frequently non-existent. The lack of information received by prisoners in preparation for their release caused high levels of anxiety. Many reported minimal or no contact from probation workers or offender managers.¹³⁷

Three out of a total of five prisons surveyed said that their health care centre helped older people to register with a GP as part of their resettlement support. However, 13 out of a total of 14 former prisoners surveyed said they had no referral to a local GP. Despite the small size of the sample, the study suggests that many older people are being released without the continuity of medical care they require. 138

The likelihood of having accommodation on release from custody decreases the older a prisoner is. In 2010–11 the proportion of positive accommodation outcomes on release from custody were lower for those aged 50–59 (81%) and 60 and over (79%) than the average of 86%.¹³⁹

¹³⁴ HM Chief Inspector of Prisons (2015) Annual Report 2014–15, London: The Stationery Office

¹³⁵ Senior, J., et al (2013) Health and social care services for older male adults in prison: the identification of current service provision and piloting of an assessment and care planning model, London: The Stationery Office

¹³⁶ Cooney, F. and Braggins, J. (2010) Doing Time: Good practice with older people in prison – the views of prison staff, London: Prison Reform Trust

¹³⁷ Senior, J., et al (2013) Health and social care services for older male adults in prison: the identification of current service provision and piloting of an assessment and care planning model, London: The Stationery Office

¹³⁸ Prison Reform Trust and Restore Support Network (2016) Social care or systematic neglect: Older people on release from prison, London: Prison Reform Trust

¹³⁹ Prison Reform Trust, information from NOMS Equality Group, 9 November 2011

Life and indeterminate sentences

Increasing numbers of people in prison don't know if, or when, they might be released. Indeterminate sentences account for 15% of the sentenced prison population, up from 9% in 1993.¹⁴⁰

England and Wales have more than twice as many people serving indeterminate sentences than France, Germany and Italy combined—the highest in Europe by a significant margin.¹⁴¹

11,178 people are currently in prison serving an indeterminate sentence. 142

They must serve a minimum period in prison, set by the courts, before they can be considered for release by the Parole Board.

However, the Parole Board is under continued pressure to hold more hearings following a 2013 Supreme Court judgement. The number of completed oral hearings has nearly doubled in five years. 143

The cases of 2,093 people are still awaiting a decision from the Parole Board—potentially delaying their release. It is planning to reduce this to 1,200 by December 2017.¹⁴⁴

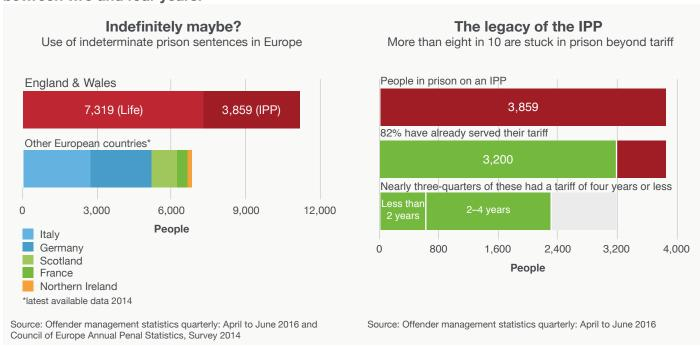
Despite this, there is evidence that the backlog has begun to fall. The number of oral hearings listed each month has risen from 440 in 2013 to in excess of 700 in 2015. 145

Indeterminate Sentence for Public Protection (IPP)

Despite its abolition in 2012 there are still 3,859 people in prison serving an IPP sentence who have yet to be released. A further 662 people have been recalled to custody following their release. 146

Over four-fifths (83%) are still in prison despite having passed their tariff expiry date—the minimum period they must spend in custody and considered necessary to serve as punishment for the offence.¹⁴⁷

16% of people currently serving an IPP have a tariff of less than two years, and 43% have a tariff of between two and four years. 148



¹⁴⁰ Table 1.1, Ministry of Justice (2016) Offender management statistics quarterly: April to June 2016, London: Ministry of Justice and Ministry of Justice (2013) Story of the prison population:

^{1993–2012} England and Wales, London: Ministry of Justice 141 Table 7, Aebi, M., et al. (2016) Council of Europe Annual Penal Statistics, Survey 2014, Strasbourg: Council of Europe

¹⁴² Table 1.9a, Ministry of Justice (2016) Offender management statistics quarterly: April to June 2016, London: Ministry of Justice

¹⁴³ Parole Board (2016) Annual report and accounts 2015/16, London: The Stationery Office

¹⁴⁴ HM Inspectorate of Prisons (2016) Unintended consequences: Finding a way forward for prisoners serving sentences of imprisonment for public protection, London: HMIP

¹⁴⁵ Parole Board (2016) Annual report and accounts 2015/16, London: The Stationery Office

¹⁴⁶ Table 1.9a, Ministry of Justice (2016) Offender management statistics quarterly: April to June 2016, London: Ministry of Justice

¹⁴⁷ Ibid.

634 people are still in prison despite being given a tariff of less than two years -222 have served between eight and 10 years beyond their original tariff, still held in prison.¹⁴⁹

However, the rate of release for IPP prisoners has increased sharply in the past year. In 2015 for every 1,000 people serving an IPP sentence 122 were released. 150

The Lord Chancellor has the power to change the release test for IPP prisoners—but this power has yet to be used. 151

"The time has now come, indeed has long since passed, for the Lord Chancellor to exercise the power he has been given...If these prisoners were being sentenced today they would be given a determinate sentence...at the end of which they would be released...those serving these sentences should, so far as possible, be brought into line with what would be lawful now."152

Lord Lloyd, former law lord

Life sentences

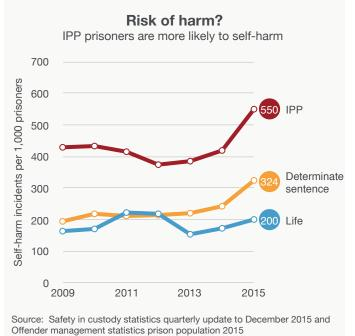
7,319 people are currently in prison serving a life sentence. Over half (53%) had a tariff of 10–20 years, nearly a quarter (24%) had up to 10 years and a one-in-five (21%) had 20 years or more. 153

Nearly a third (31%) of people currently in prison on a life sentence have already served their minimum tariff.¹⁵⁴

People serving mandatory life sentences are spending more of their sentence in prison. On average they spend 17 years in custody, up from 13 years in 2001. 155

Judges are also imposing longer tariff periods. 156 The average minimum term imposed for murder rose from 12.5 years in 2003 to 21 years in 2013. 157

Lifers continue to serve their sentence on release from prison for the rest of their lives. They are subject to monitoring and restrictions and can be returned to custody at any point if they break the terms of their licence.



There are currently 56 people serving a whole life sentence—they are unlikely to ever be released.158

Inspectors found it was often harder for men on life sentences to access courses, particularly sex offenders, as many were only run for determinate sentence prisoners. Spaces were also often taken by IPP prisoners who were treated as a higher priority especially if they were beyond tariff.159

The vast majority of life sentenced prisoners are successfully integrated back into the community on release. 3.5% of those sentenced to a mandatory life sentence reoffended on release, compared to 46% of the overall prison population.¹⁶⁰

149 Table 1.9b, Ministry of Justice (2016) Offender management statistics quarterly: April to June 2016, London: Ministry of Justice

¹⁵⁰ Table A3.3, Ministry of Justice (2016) Offender management statistics annual tables 2015, London: Ministry of Justice and Table A1.15, Ministry of Justice (2016) Offender management statistics prison population 2016, London: Ministry of Justice and Table A1.15, Ministry of Justice (2016) Offender management statistics prison population 2016, London: Ministry of Justice and Table A1.15, Ministry of Justice (2016) Offender management statistics prison population 2016, London: Ministry of Justice and Table A1.15, Ministry of Justice (2016) Offender management statistics prison population 2016, London: Ministry of Justice and Table A1.15, Ministry of Justice (2016) Offender management statistics annual tables 2015, London: Ministry of Justice and Table A1.15, Ministry of Justice (2016) Offender management statistics prison population 2016, London: Ministry of Justice and Table A1.15, Ministry of Justice (2016) Offender management statistics prison population 2016, London: Ministry of Justice and Table A1.15, Ministry of Justice (2016) Offender management statistics prison population 2016, London: Ministry of Justice (2016) Offender management statistics annual tables 2015, London: Ministry of Justice (2016) Offender management statistics annual tables 2015, London: Ministry of Justice (2016) Offender management statistics annual tables 2015, London: Ministry of Justice (2016) Offender management statistics annual tables 2015, London: Ministry of Justice (2016) Offender management statistics annual tables 2015, London: Ministry of Justice (2016) Offender management statistics annual tables 2015, London: Ministry of Justice (2016) Offender management statistics annual tables 2015, London: Ministry of Justice (2016) Offender management statistics annual tables 2015, London: Ministry of Justice (2016) Offender management statistics annual tables 2015, London: Ministry of Justice (2016) Offender management statistics annual tables 2015, London: Ministry of Justice (2016) Offender management statistics annual tables

¹⁵² Lloyd, A. (2014) Speech to the Bingham Centre for the Rule of Law, 4 March 2014, available at http://www.biicl.org/files/6855_speech_delivered_by_lord_lloyd_of_berwick,_4_mar_2014.pdf 153 Table 1.9a, Ministry of Justice (2016) Offender management statistics quarterly: April to June 2016, London: Ministry of Justice

¹⁵⁵ Table A3.3, Ministry of Justice (2016) Offender management statistics annual tables 2015, London: Ministry of Justice and Table A3.5, Ministry of Justice (2014) Offender management statistics annual tables 2010, London: Ministry of Justice

¹⁵⁶ Criminal Justice Joint Inspection (2013) A joint inspection of life sentenced prisoners. London: HM Inspectorate of Probation

¹⁵⁷ Ministry of Justice (2014) Freedom of Information request 89346, accessed on 30 September 2015, London: Ministry of Justice

¹⁵⁸ Table 1.9a, Ministry of Justice (2016) Offender management statistics quarterly: April to June 2016, London: Ministry of Justice 159 Criminal Justice Joint Inspection (2013) A joint inspection of life sentenced prisoners, London: HM Inspectorate of Probation

¹⁶⁰ Table C2a, Ministry of Justice (2016) Proven reoffending statistics: January to December 2014, London: Ministry of Justice

People with learning disabilities and difficulties

People with learning disabilities or difficulties are discriminated against personally, systemically and routinely as they enter and travel through the criminal justice system. They are frequently excluded from elements of the prison regime including opportunities to address their offending behaviour.¹⁶¹

Following a review by Lord Bradley of people with mental health and learning disabilities in the criminal justice system, and his subsequent report (The Bradley Report, 2009), the government invested in liaison and diversion services in police custody suites and the criminal courts. Liaison and diversion services help to identify people with mental health and learning disabilities, autism and other needs as early as possible as they enter the criminal justice system. Information from liaison and diversion services helps to inform criminal justice decision making and referrals into local services, as appropriate, including diversion away from the criminal justice system.

A joint inspection of the treatment of offenders with learning disabilities, published in 2015, found that improvements to services for this group have been limited and slow to implement; there was evidence that many prisons and probation trusts were either unaware of or unwilling to implement National Offender Management Service instructions and the Equality Act 2010, with probation and prison leaders often unclear of their statutory duty to make reasonable adjustments to services for people with a disability.

The Care Act 2014 places a duty on local authorities to assess the social care needs of prisoners and people living in probation hostels and, where eligible needs are identified, to ensure the necessary care and support is provided. While there are examples of promising practice, progress has been slow.

20-30% of people in prison have learning disabilities or difficulties that interfere with their ability to cope with the criminal justice system. 162 However, inspectors found that people with learning disabilities or difficulties are not identified adequately.¹⁶³

7% of people in contact with the criminal justice system have a learning disability—this compares with only 2% of the general population.¹⁶⁴

Inspectors found that "little thought was given to the need to adapt regimes to meet the needs of prisoners with learning disabilities who may find understanding and following prison routines very difficult."165

Prisoners with learning disabilities or difficulties are more likely than other prisoners to have broken a prison rule; they are five times as likely to have been subject to control and restraint, and around three times as likely to report having spent time in segregation.¹⁶⁶

Prisoners with learning disabilities or difficulties were almost three times as likely as other prisoners to have clinically significant anxiety or depression—many were both anxious and depressed.¹⁶⁷

Over half of prison staff believe that prisoners with learning disabilities or difficulties are more likely to be victimised and bullied than other prisoners. 168 Over half of such prisoners say they had been scared while in prison and almost half say they have been bullied or that people have been nasty to them. 169

Despite isolated good practice, for example at HMPs Parc and Littlehey, inspectors found that there has been a lack of focus and leadership from central government which has meant that little discernible progress has been made in improving the lives of this vulnerable group of offenders.¹⁷⁰

¹⁶¹ Talbot, J. (2008) Prisoners' Voices: Experiences of the criminal justice system by prisoners with learning disabilities and difficulties, London: Prison Reform Trust

¹⁶² Loucks, N. (2007) No One Knows: Offenders with Learning Difficulties and Learning Disabilities. Review of prevalence and associated needs, London: Prison Reform Trust

¹⁶³ Criminal Justice Joint Inspection (2015) A joint inspection of the treatment of offenders with learning disabilities within the criminal justice system—phase two in custody and the community, London: HM Inspectorate of Prisons

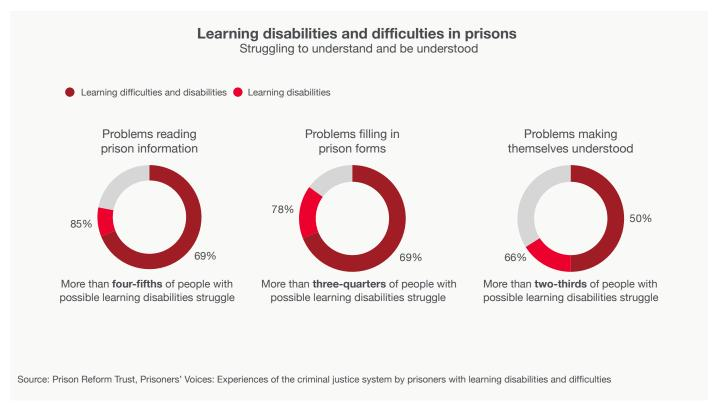
¹⁶⁴ NHS England (2016) Strategic direction for health services in the justice system: 2016–2020, London: NHS England

¹⁶⁵ Criminal Justice Joint Inspection (2015) A joint inspection of the treatment of offenders with learning disabilities within the criminal justice system—phase two in custody and the community, London: HM Inspectorate of Prisons

¹⁶⁶ Talbot, J. (2008) Prisoners' Voices: Experiences of the criminal justice system by prisoners with learning disabilities and difficulties, London: Prison Reform Trust

¹⁶⁸ Talbot, J, (2007) No One Knows: Identifying and supporting prisoners with learning difficulties and learning disabilities: the views of prison staff, London: Prison Reform Trust 169 Talbot, J. (2008) Prisoners' Voices: Experiences of the criminal justice system by prisoners with learning disabilities and difficulties, London: Prison Reform Trust

¹⁷⁰ Criminal Justice Joint Inspection (2015) Criminal Justice Joint Inspection of the treatment of offenders with learning disabilities in the criminal justice system, London: HMIP



The government has invested £75m in liaison and diversion services in police custody suites and the criminal courts.¹⁷¹

There is 53% population coverage of liaison and diversion services across England, which will rise to 75% by 2018—full roll out of services should be achieved by 2020–21.172

People who were referred valued liaison and diversion workers. They provided reassurance during a distressing time, giving practical support for referrals into local services as well as advocacy.¹⁷³

There was also a small but significant increase in the number and proportion of adults offered appointments with learning disability services and support for financial need.¹⁷⁴

An independent review found that "significant progress has been made towards achieving the vision laid out in The Bradley Report. The Crisis Care Concordat, the National Liaison and Diversion Development Programme...and Street Triage pilots are considerable achievements". 175

However, it repeated Lord Bradley's call for mental health and learning disability awareness training for all frontline criminal justice and health staff, which should be regularly updated. 176

To ensure the government's proposals for a national roll-out of liaison and diversion services across England are fully implemented, the Prison Reform Trust and the National Federation of Women's Institutes formed the Care not Custody coalition. As of September 2016 the coalition comprises 35 allied professional groups and charities representing almost two million people across the health, social care and justice sectors and wider civic society.

In 2013 the Welsh Government published policy implementation guidance for Criminal Justice Liaison Services in Wales. A survey in 2016 found some local innovative practice but that understanding of the service, availability of provision and collaboration varied across Wales. Service improvements will be taken forward as part of the Welsh Government's delivery plan for Together for Mental Health.¹⁷⁷

¹⁷¹ Department of Health website, accessed on 21 April 2015, available at

https://www.gov.uk/government/news/extra-funding-for-mental-health-nurses-to-be-based-at-police-stations-and-courts-across-the-country

¹⁷³ Disley, E., et al. (2016) Evaluation of the offender liaison and diversion trial schemes, Cambridge: RAND

¹⁷⁵ Durcan, G., et al. (2014) The Bradley report five years on: an independent review of progress to date and priorities for further development, London: Centre for Mental Health

¹⁷⁷ Correspondence between the Prison Reform Trust, Welsh Government, Department of Health and Social Services

Foreign nationals in prison

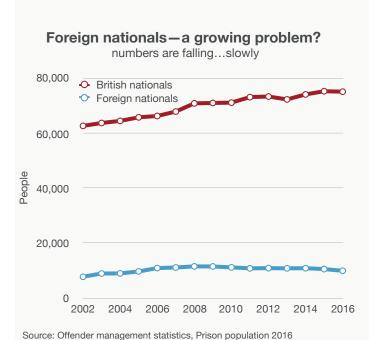
The term 'foreign national prisoner' encompasses many different people. People may have come to the UK as children with parents, or are second generation: often from former colonies, asylum seekers or people who have been given indefinite leave to remain as refugees, European and European Economic Area nationals or Irish nationals, trafficked persons or people who would be persecuted if they returned to their country of origin, people who were entering or leaving the UK, on false documents, and were arrested at port of entry/exit, those who have entered the UK illegally or were in the UK as students, visitors or workers who have got involved in the criminal justice system.

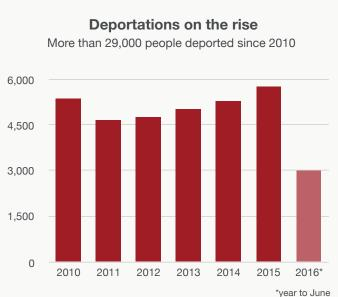
All foreign national prisoners who have been sentenced to a period of imprisonment of 12 months or more are subject to automatic deportation from the UK unless they fall within defined exceptions. People contesting their deportation because they have family in the UK are no longer entitled to legal aid.

The United Kingdom has prisoner transfer arrangements with over 100 countries and territories. The majority of arrangements however are voluntary agreements which require the consent of both states involved, as well as that of the prisoner concerned, before transfer can take place. However transfers within the EU, and to Nigeria and Albania can take place without the consent of the prisoner; the implications of the decision to leave the EU on the transfer agreement are as yet unclear. The government signed a transfer agreement with Jamaica in September 2015 and will provide £25m from the aid budget to help fund the construction of a new 1500-place prison.

People who have served their sentence but are not UK nationals can be held in prison after their sentence has finished, released or moved to an immigration detention centre.

The Legal Aid, Sentencing and Punishment of Offenders Act introduced a new Tariff Expired Removal Scheme (TERS) for indeterminate foreign national prisoners. The scheme allows indeterminate foreign national prisoners, who are confirmed by UK Visas and Immigration to be liable for removal from the UK, to be removed from prison and the country upon, or any date after, the expiry of their tariff without reference to the Parole Board. TERS is mandatory; all indeterminate foreign national prisoners who are liable must be considered for removal under the scheme.





Foreign nationals (non-UK passport holders) currently make up 12% of the prison population in England and Wales. On 30 June 2016 there were 9,980 foreign nationals in prison.¹⁷⁸

Foreign national prisoners come from 172 countries—but over half are from nine countries (Poland, Ireland, Romania, Albania, Jamaica, Lithuania, Pakistan, India and Somalia).¹⁷⁹

There was a rapid increase in foreign national prisoners between 2002–08. Numbers rose by nearly 50%, compared with a 13% increase in British nationals. Since then, numbers have very steadily fallen.¹⁸⁰

11% of women in prison are foreign nationals. 181 Some are known to have been coerced or trafficked into offending. 182

Three-quarters of foreign nationals entering prison to serve a sentence in 2015 were sent there for non-violent offences.183

Foreign nationals accounted for nearly 20% of self-inflicted deaths investigated by the Prisons and Probation Ombudsman in 2015–16.¹⁸⁴

Removal and deportation

822 people are not serving criminal sentences but are held administratively under Immigration Act powers in Immigration Removal Centres. 185

More than 29,000 foreign national offenders have been removed from the UK since 2010.¹⁸⁶ 5,891 of these were removed in the year ending June 2016.187

The average number of days taken to remove a foreign national offender is currently 121 days however many people are detained for considerably longer. 188

100 people are still in detention after a year or more, awaiting deportation.¹⁸⁹

Immigration detainees

427 people were still held in prison at the end of June 2016 under immigration powers, despite having completed their custodial sentence.¹⁹⁰

People held in Immigration Removal Centres are entitled access to mobile phones, the internet, legal advice and additional safeguards. 191

The European Committee for the Prevention of Torture and Inhuman or Degrading Treatment or Punishment, has stated that holding immigration detainees in prison is "fundamentally flawed". 192 A 2013 inspection of HMP Pentonville found that it was not a suitable environment to hold immigration detainees.193

An inspection of HMP Wormwood Scrubs found a man still in prison 18 months after completing his sentence. 194

Over £18m has been awarded in compensation for the unlawful detention of foreign nationals since **2011.**¹⁹⁵

```
178 Table 1.7, Ministry of Justice (2016) Offender management statistics quarterly: April to June 2016, London: Ministry of Justice
```

¹⁸⁰ Table A1.11, Ministry of Justice (2016) Offender management statistics, Prison population 2016, London: Ministry of Justice.

¹⁸¹ Table 1.7, Ministry of Justice (2016) Offender management statistics quarterly: April to June 2016, London: Ministry of Justice 182 Hales, L. and Gelsthorpe, L. (2012) The criminalisation of migrant women, Cambridge: University of Cambridge

¹⁸³ House of Commons written question 36554, 11 May 2016 184 Prisons and Probation Ombudsman (2016) Annual report 2015–16, London: PPO

¹⁸⁵ Table A1.13, Ministry of Justice (2016) Offender management statistics, Prison population 2016, London: Ministry of Justice 186 House of Commons written question 35472, 25 April 2016

¹⁸⁷ Home Office, Immigration statistics, April to June 2016, available at

https://www.gov.uk/government/publications/immigration-statistics-april-to-june-2016/returns#foreign-national-offenders

¹⁸⁸ Table FNO_10, Home Office (2016) Immigration Enforcement data: August 2016, London: Home Office 189 Table FNO_6, Ibid.

¹⁹⁰ Home Office, Immigration statistics, April to June 2016, available at

https://www.gov.uk/government/publications/immigration-statistics-april-to-june-2016/detention#immigration-detainees-in-prisons 191 Ibid.

¹⁹² European Committee for the Prevention of Torture and Inhuman or Degrading Treatment or Punishment (2013) CPT Standards, Strasbourg: Council of Europe

¹⁹³ HM Inspectorate of Prisons (2013) Report on a full unannounced inspection of HMP Pentonville, London: HMIP 194 HM Chief Inspector of Prisons (2015) Annual Report 2014–15, London: The Stationery Office

¹⁹⁵ House of Commons Home Affairs Committee (2016) The work of the immigration directorates (Q4 2015), London: The Stationery Office

Women in prison

Women are a minority within the criminal justice system, accounting for around 15% of the probation caseload and less than 5% of the prison population. The drivers to their offending differ significantly from mens' and they often have more complex needs.

A series of inquiries and reports in recent decades have all concluded that prison is rarely a necessary, appropriate or proportionate response to women who get caught up in the criminal justice system. It is nearly ten years since the influential Corston Report on women in contact with the criminal justice system.

The House of Commons Justice Committee, following its inquiry into women offenders, concluded that "prison is an expensive and ineffective way of dealing with many women offenders who do not pose a significant risk of harm to public safety" and called for "a significant increase in residential alternatives to custody as well as the maintenance of the network of women's centres" seen as "more effective, and cheaper...than short custodial sentences".

Ministers in England, Wales and Scotland have all recently committed to reducing women's imprisonment. For data on women in Scotland and Northern Ireland please see pages 53 and 57.

Use of custody

The number of women in prison nearly trebled between 1993 and 2005. Numbers have started slowly to reduce, but there are still nearly 2,300 more women in prison today than there were in 1993.¹⁹⁶

On 25 November 2016 there were 3,921 women in prison in England and Wales. 197 8,562 women were sent to prison in the year to June 2016, either on remand or to serve a sentence.¹⁹⁸

Yet most women entering prison under sentence (84%) have committed a non-violent offence. 199

Theft offences accounted for half of all custodial sentences given to women in 2015.²⁰⁰

More women were sent to prison in the year to June 2016 to serve a sentence for theft than for violence against the person, robbery, sexual offences, fraud, drugs, and motoring offences combined.²⁰¹

As a result, most women entering prison serve very short sentences. 70% of sentenced women entering prison in the year to June 2016 were serving six months or less.²⁰² This has grown significantly since 1993 when only a third of women were given these very short sentences.²⁰³

Rehabilitation and resettlement

48% of women are reconvicted within one year of leaving prison. This rises to 61% for sentences of less than 12 months and to 78% for women who have served more than 11 previous custodial sentences.²⁰⁴

The number of women recalled to custody whilst under supervision following their release has increased by over four-fifths (82%) since the end of 2014. 1,379 women were recalled in the year to June 2016.205

Women released from prison are more likely to reoffend, and reoffend earlier, than those serving community sentences.²⁰⁶

Women are often inadequately prepared for release from prison. Just 8.5% of women leaving prison secured employment. For men the proportion was 26.2%.²⁰⁷

- 196 Table A1.2, Ministry of Justice (2016) Offender management statistics prison population 2016, London: Ministry of Justice and Table 1.1, Ministry of Justice (2016) Offender management statistics quarterly: April to June 2016, London: Ministry of Justice
- 197 Ministry of Justice (2016) Population and capacity briefing for Friday 17 June 2016, London: Ministry of Justice
 198 Table 2.1, Ministry of Justice (2016) Offender management statistics quarterly: April to June 2016, London: Ministry of Justice
- 199 Table 2.4b, Ibid.
- 200 Ministry of Justice (2016) Criminal justice statistics quarterly December 2015, Sentencing data tool, London: Ministry of Justice
- 201 Table 2.4b, Ministry of Justice (2016) Offender management statistics quarterly: April to June 2016, London: Ministry of Justice
- 203 Hedderman, C. (2012) Empty cells or empty words, government policy on reducing the number of women going to prison, London: Criminal Justice Alliance
- 204 Table 6.07, 6.09 and 6.10, Ministry of Justice (2016) Women and the criminal Justice system 2015, London: Ministry of Justice
- 205 Table 5.2, Ministry of Justice (2016) Offender management statistics quarterly: April to June 2016, London: Ministry of Justice and Offender management statistics quarterly: October to
- 206 Hedderman, C. and Jolliffe, D. (2015) The Impact of Prison for Women on the Edge: Paying the Price for Wrong Decisions, Victims & Offenders: An International Journal of Evidence-based Research, Policy, and Practice. 10 (2), 152–178
- 207 Table 2, Ministry of Justice (2013) NOMS Offender equalities annual report 2012-13, London: Ministry of Justice

Women are more likely to successfully complete their community sentence or licence period on release than men-95% of women compared with 76% of men.²⁰⁸

Family

Family contact can help reduce the risk of reoffending on release.²⁰⁹ Keeping in touch with loved ones is often made more difficult by being held in prison, many miles away from home. The average distance for women is 64 miles, but is often significantly more.²¹⁰

It is estimated that more than 17,240 children were separated from their mother in 2010 by imprisonment.²¹¹

35 babies were held in prison in a mother and baby unit (MBU) in March 2016.²¹² Whilst Prime Minister, David Cameron committed to finding alternative ways of dealing with women offenders with babies.²¹³

Applications for admission to an MBU were only successful in 63% of cases where a board made a decision. 64 women moved into a unit in 2015–16.214

Abuse and trauma

53% of women in prison reported experiencing emotional, physical or sexual abuse as a child, compared to 27% of men.²¹⁵

46% of women in prison report having attempted suicide at some point in their lifetime. This is twice the rate of men (21%) and more than seven times higher than the general population (6%).²¹⁶

Women accounted for 21% of all incidents of self-harm in prison in the year to June 2016 despite representing just 5% of the total population. Whilst this is lower than it has been historically, rates of self-harm amongst women have once again started to rise and remain significantly higher than for men.²¹⁷

There were eight self-inflicted deaths of women in prisons in England and Wales in the year to September 2016—the highest number since 2007, when Baroness Corston published her report following the deaths of six women at HMP Styal within a 13-month period.²¹⁸

Addictions

More than half (59%) of women in prison who drank in the four weeks before custody thought they had a problem with alcohol. 52% thought their drinking was out of control, and 41% wished they could stop.²¹⁹

58% of women report having used Class A drugs in the four weeks before custody—compared with 43% of men.²²⁰

Nearly half of women report needing help with a drug problem on entry to prison—compared with nearly three in 10 men.²²¹

Substance abuse treatment programmes, particularly when delivered in prison, can reduce women's offending.²²² However the number of women starting and completing substance misuse programmes fell by 92% and 89% respectively between 2009–10 and 2014–15.²²³

Nearly half of women (48%) and just over one-fifth of men (22%), reported having committed offences to support someone else's drug use.²²⁴

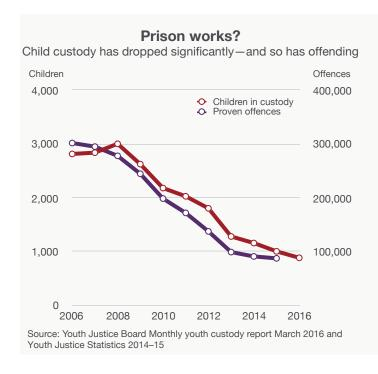
- 208 Ministry of Justice (2014) National Offender Management Service offender equalities annual report 2013/14, London: Ministry of Justice
- 209 Criminal Justice Joint Inspection (2014) Resettlement provision for adult offenders: Accommodation and education, training and employment, London: HM Inspectorate of Prisons
- 210 Women in Prison (2015) State of the Estate: Women in Prison's report on the women's custodial estate (2nd edition), London: Women in Prison 211 Wilks-Wiffen, S. (2011) Voice of a Child, London: Howard League for Penal Reform
- 212 Table 6.1 Ministry of Justice (2016) Prison performance statistics 2015 to 2016. London: Ministry of Justice
- 213 Cameron, D. (2016) Prison reform: Prime Minister's speech, available at https://www.gov.uk/government/speeches/prison-reform-prime-ministers-speech
- 214 Table 6.1, Ministry of Justice (2016) Prison performance statistics 2015 to 2016, London: Ministry of Justice 215 Ministry of Justice (2012) Prisoners' childhood and family backgrounds, London: Ministry of Justice
- 216 Light, M., et al. (2013) Gender differences in substance misuse and mental health amongst prisoners, London: Ministry of Justice 217 Table 3, Ministry of Justice (2016) Safety in custody statistics quarterly update to June 2016, London: Ministry of Justice
- 218 Table 2, Ibid. and Corston, J (2007) A report by Baroness Jean Corston of a review of women with particular vulnerabilities in the criminal justice system, London: Home Office 219 Tables A28, A24 and A27, Light, M., et al. (2013) Gender differences in substance misuse and mental health amongst prisoners, London: Ministry of Justice
- 220 Light, M., et al. (2013) Gender differences in substance misuse and mental health amongst prisoners, London: Ministry of Justice
- 222 Stewart, L. (2015) Effective interventions for Women offenders: A Rapid Evidence Assessment, London: National Offender Management Service 223 Tables 2.7 and 2.8, Ministry of Justice (2015) Accredited programmes bulletin 2014–15, London: Ministry of Justice
- 224 Light, M. et al. (2013) Gender differences in substance misuse and mental health amongst prisoners, London: Ministry of Justice

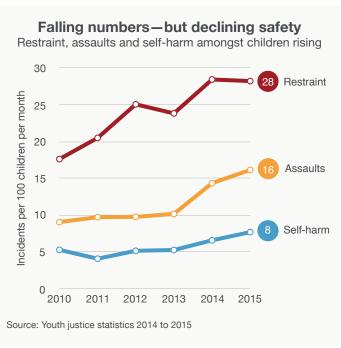
Social characteristics of male and female prisoners			
Characteristic	Men	Women	
Have experienced emotional, physical or sexual abuse	27%	53%	
Committed their offence in order to support the drug use of someone else	22%	48%	
Serving a prison sentence for a non-violent offence	71%	81%	
Have no previous convictions	12%	26%	
Have spent time in local authority care	24%	31%	
Have symptoms indicative of psychosis	15%	25%	
Have attempted suicide at some point	21%	46%	

Sources:

Light, M., et al. (2013) Gender differences in substance misuse and mental health amongst prisoners, London: Ministry of Justice Ministry of Justice (2012) Prisoners' childhood and family backgrounds, London: Ministry of Justice Table 2.2b, Ministry of Justice (2013) Offender management statistics quarterly, January to March 2013, London: Ministry of Justice Tables A1.28 and A1.29, Ministry of Justice (2012) Offender Management Caseload Statistics 2011, London: Ministry of Justice Ministry of Justice (2012) Prisoners' childhood and family backgrounds, London: Ministry of Justice Light, M., et al. (2013) Gender differences in substance misuse and mental health amongst prisoners, London: Ministry of Justice Ibid.

Children in prison





Children in prison

Use of custody

The number of children (under-18s) in custody has fallen by 71% in the last decade.²²⁵ They are also committing fewer crimes—with proven offences down by 71% from their peak in 2006.²²⁶

At the end of September 2016 there were 877 children in custody in England and Wales. 36 children were aged 14 or younger.²²⁷

29% of children in custody in 2014–15 were there for non-violent crimes.²²⁸

Boys account for 97% of the children in custody. The number of girls in custody has fallen from around 240 in 2005 to fewer than 30 in 2016.229

Fewer than 1% of all children in England are in care, 230 but they make up nearly two-fifths of children in secure training centres (39%) and young offender institutions (37%).²³¹

Children in care were six times more likely to be sanctioned for an offence than children in the general population in 2014.²³² The gap is widening; in 2010 it was more than two and a half times more likely.²³³

More than two-fifths (44%) of children in custody are from a black or minority ethnic background. The drop in youth custody has not been as significant for black or minority ethnic children—in 2008 they accounted for a quarter (26%).234

22% of children held in young offender institutions identified themselves as Muslim. 5% said that they were foreign nationals.235

12% of children in secure training centres (STCs) said they were Gypsy, Romany or Traveller – nearly a hundred times greater than the estimated proportion in the general population. A further 7% of children in young offender institutions (YOIs) also said they were.²³⁶

Nearly a third (32%) of children remanded in custody were subsequently acquitted in the year to March 2015. A further third (34%) were given a non-custodial sentence.²³⁷

Safety in custody

Nearly half of children (46%) in YOIs said they had felt unsafe at some point, the highest figure ever recorded by inspectors. Inspectors found that for too many children in custody, violence, bullying and intimidation are a regular feature of life.²³⁸

Outcomes for children in STCs had also deteriorated during 2015-16. Rainsbrook was inspected twice due to significant failings identified during the first inspection that brought into question whether the centre could hold children safely.239

The situation at Rainsbrook did not appear to be unique. Following allegations made in a BBC TV programme, a team of inspectors made an unscheduled visit to Medway in January 2016. The National Offender Management Service took over the running of Medway from G4S in July 2016.²⁴⁰

Rates of self-harm amongst children in custody continue to rise. There were 7.7 incidents of self harm per 100 children in the year to March 2015, a rise of 48% since 2013. On average there were 110 incidents of self-harm per month, involving 57 young people.²⁴¹

- 225 Table 1, Youth Justice Board (2016) Monthly youth custody report—September 2016, London: Ministry of Justice
- 226 Table 4.2, Ministry of Justice (2016) Youth Justice Statistics 2014–15 England and Wales, London: Ministry of Justice 227 Table 1 and 8, Youth Justice Board (2016) Monthly youth custody report—September 2016, London: Ministry of Justice

- 228 Table 7.5a, Ministry of Justice (2016) Youth Justice Statistics 2014–15 England and Wales, London: Ministry of Justice 229 Table 7, Youth Justice Board (2016) Monthly youth custody report—September 2016, London: Ministry of Justice
- 230 Department for Education (2015) Children looked after in England year ending 31 March 2015, London: DfE and Table MYE2, Office for National Statistics (2015) Population Estimates for UK, England and Wales, Scotland and Northern Ireland, mid-2014, London: ONS
 231 Appendix A2 and B2, HM Inspectorate of Prisons (2016) Children in Custody 2015–16, London: HM Stationery Office
 232 Table I1, Department for Education (2016) Children looked after in England including adoption: 2014 to 2015, London: DfE

- 233 Table 7.1, Department for Education (2010) Outcomes for Children Looked After by Local Authorities in England, as at 31 March 2010, London: DfE 234 Table 1 and 6, Youth Justice Board (2016) Monthly youth custody report—September 2016, London: Ministry of Justice
- 235 HM Inspectorate of Prisons (2016) Children in Custody 2015–16, London: HM Stationery Office
 236 Ibid. and HM Inspectorate of Prisons (2015) Children in Custody 2014–15, London: HM Stationery Office
 237 Table 6.5a, Ministry of Justice (2016) Youth justice statistics 2014 to 2015, London: Ministry of Justice
- 238 HM Inspectorate of Prisons (2016) Children in Custody 2015–16, London: HM Stationery Office
- 239 Ibid.
- 241 Table 8.3. Ministry of Justice (2016) Youth justice statistics 2014 to 2015. London: Ministry of Justice

People in prison

Assault rates amongst children in custody are rising. There were 16 assaults per 100 children in custody in the year to March 2015, up from nine in 2010.²⁴²

Use of restraint on children in custody remains high. In the year to March 2015 there were 28 incidents of restraint per 100 children in custody, up from 18 in 2010.²⁴³ There were 429 injuries reported as a result of restraint in 2015.244

Children with disabilities have very poor perceptions of their safety—more than six in 10 had felt unsafe in their prison, and more than a third felt unsafe at the time it was being inspected.²⁴⁵

More than two-fifths (42%) of Muslim children in YOIs said that they had been victimised by staff compared to fewer than one-in-three (29%) non-Muslims.²⁴⁶

11% of children in prison have attempted suicide at some point during their life.²⁴⁷

Drugs and alcohol

A third of boys in YOIs said they had a drug problem on arrival into custody—less than a quarter (22%) said they had received help and 7% said they had a current drug problem.²⁴⁸

Black and minority ethnic children were less likely to report having a drug addiction before entering custody—22% compared with 43% of white boys.²⁴⁹

Nearly a quarter (23%) of children said it was easy to get illegal drugs in their YOI.²⁵⁰

7% of boys said they had an alcohol problem on arrival into custody -4% said they had received help.²⁵¹

Family

Just over half (51%) of children in STCs and only one in three (33%) children in YOIs said that they had visits at least once a week from family, carers or friends.²⁵²

Three-guarters of children in prison had an absent father, one-third had an absent mother. Two-fifths had been on the child protection register or had experienced neglect or abuse.²⁵³

One in 10 boys held in YOIs reported having children themselves.²⁵⁴

Education and skills

The educational background of children in custody is poor—almost nine out of 10 children (86%) in YOIs said they had been excluded from school.²⁵⁵

Almost two-fifths (37%) said that they were aged 14 or younger when they were last at school.²⁵⁶

76% of children in YOIs said they were taking part in education. However only 16% had a job, 16% said they were in offending behaviour programmes and 11% said that they were taking part in vocational or skills training—lower than at any point since 2010–11.257

Less than half children (44%) held in STCs said they had a care plan setting out targets for them to achieve while in custody.²⁵⁸

²⁴³ Table 8.3, Youth Justice Board (2016) Youth Justice Statistics 2014-15 England and Wales, London: Ministry of Justice

 ²⁴⁴ House of Commons written question 28142
 245 HM Chief Inspector of Prisons (2016) Annual Report 2015–16, London: The Stationery Off

²⁴⁶ Appendix B6, HM Inspectorate of Prisons (2016) Children in Custody 2015–16, London: HM Stationery Office

²⁴⁷ Jacobson J. et al. (2010) Punishing Disadvantage: a profile of children in custody, London: Prison Reform Trust 248 Appendix B2, HM Inspectorate of Prisons (2016) Children in Custody 2015–16, London: HM Stationery Office 249 HM Inspectorate of Prisons (2016) Children in Custody 2015–16, London: HM Stationery Office

²⁵⁰ Appendix B2, HM Inspectorate of Prisons (2016) Children in Custody 2015–16, London: HM Stationery Office

²⁵² HM Inspectorate of Prisons (2016) Children in Custody 2015-16, London; HM Stationery Office

²⁵³ Jacobson J. et al (2010) Punishing Disadvantage: a profile of children in custody, London: Prison Reform Trust 254 HM Inspectorate of Prisons (2016) Children in Custody 2015–16, London: HM Stationery Office

²⁵⁵ Appendix B2, HM Inspectorate of Prisons (2016) Children in Custody 2015–16, London: HM Stationery Office

²⁵⁷ HM Inspectorate of Prisons (2016) Children in Custody 2015–16, London: HM Stationery Office

²⁵⁸ Ibid.

Youngest age at which a person may be prosecuted in a criminal trial



Other approaches to children's criminal responsibility

Sweden

No sanction can be imposed for a crime committed before the age of 15. Imprisonment may only be imposed on under 18s if there are extraordinary reasons for it.

Before the age of 18, children have Whilst in their cases dealt with by the Court for someon

Algeria

France

Whilst 13 is the youngest age someone can be subject to criminal sanctions, France has a graduated system of penalties. This includes educative sanctions for children aged 10-13. Criminal sanctions for 13-15 year olds are half that of adults, with full criminal sanctions available from age 16.

sanctions on children under 13 but can

Minors. It cannot impose criminal

available for children aged 13-18, but

are at a reduced level to adults.

re-education. Criminal sanctions are

impose measures of protection or

China (exc. Hong Kong & Macau) 14 is the age of criminal responsibility for serious offences such as homicide, rape, robbery and drug trafficking. However, for other less serious offences criminal responsibility begins

at 16. Less severe punishments are

given to those under 18.

The UN Committee on the Rights of the Child has stated that an age of criminal responsibility below 12 is 'not acceptable' (2008) Source: Prison Reform Trust research

Young adults in prison

Whilst the National Offender Management Service classify young adults as aged 18–20, evidence from the Transition to Adulthood Alliance suggests that the process of brain development and maturity takes place up to the age of 25. Therefore, the majority of these figures relate to people aged 18–20, and only 18–24 where explicitly specified.

Both the House of Commons Justice Committee and Lord Harris' review into self-inflicted deaths in custody of young adult men aged 18 to 24 called for a "legal recognition of the concept of 'maturity'. As well as chronological age, maturity should be a primary consideration in making decisions relating to diversion, sentencing and, where a custodial sentence must be given, how and where a young adult (18-24) should be accommodated."

16,989 young adults (aged 18-24) are currently in prison in England and Wales—they account for 18% of the total prison population.²⁵⁹

There are now 30% fewer young adults (aged 18–24) in prison in England and Wales than in 2011.²⁶⁰

Despite this welcome reduction, the prisons inspectorate has cautioned that those who remain in custody are "some of the most vulnerable, troubled young adults".²⁶¹

Nearly two-fifths (38%) of young adults are in prison for violence against the person or robbery over a third (34%) are there for a theft or drug offence.²⁶²

Safety in custody

People aged 18–24 accounted for 35% of all self-harm incidents in 2015.263

Only a third of young adult men (35%) said that, if they wanted to, they were able to speak to a Listener at any time—compared with half of adult men (52%).²⁶⁴

In more than four in ten assaults (42%) in 2015 the assailant was aged 18-24.265

More than one in 10 young adults (13%) surveyed said they had experienced some form of physical abuse from other prisoners—a similar proportion (10%) said staff had physically abused them.²⁶⁶

Treatment and conditions

Young adults have the least time out of cell of all prisoners. 38% said that they had less than two hours out of their cell on a weekday, and only 7% said they had over 10 hours.²⁶⁷

Purposeful activity, such as education and training opportunities, for young adults requires **improvement.** Only one of the three young adult prisons inspected this year was rated as reasonably good. 268

Drugs and alcohol

Over half of young adults (18–24) in prison were assessed as having a drug problem.²⁶⁹ Nearly a third (31%) said it was easy or very easy to get drugs in their prison.²⁷⁰

24% of young adults (18–24) in prison were assessed as having an alcohol problem.²⁷¹

²⁵⁹ Table A1.7, Ministry of Justice (2016) Offender management statistics prison population 2016, London: Ministry of Justice

²⁶⁰ Ibid. 261 HM Chief Inspector of Prisons (2016) Annual Report 2015–16, London: The Stationery Office

²⁶² Table A1.3i, Ministry of Justice (2016) Offender management statistics prison population 2016, London: Ministry of Justice

²⁶³ Table 2.3, Ministry of Justice (2016) Safety in custody statistics quarterly update to June 2016, London: Ministry of Justice 264 HM Chief Inspector of Prisons (2015) Annual Report 2014-15, London: The Stationery Office

²⁶⁵ Table 3.3, Ministry of Justice (2016) Safety in custody statistics quarterly update to June 2016, London: Ministry of Justice 266 HM Chief Inspector of Prisons (2015) Annual Report 2014–15, London: The Stationery Office

²⁶⁷ HM Chief Inspector of Prisons (2016) Annual Report 2015-16, London: The Stationery Office

²⁶⁹ Table 1.3, Characteristics and needs of young adults in prison custody, England and Wales, Offender management statistics quarterly: April to June 2016, London: Ministry of Justice 270 HM Chief Inspector of Prisons (2016) Annual Report 2015–16, London: The Stationery Office

²⁷¹ Table 1.3, Characteristics and needs of young adults in prison custody, England and Wales, Offender management statistics quarterly: April to June 2016, London: Ministry of Justice

HEALTH IN PRISON

Drugs and alcohol

Drugs

Chief Inspector of Prisons, Peter Clarke has said that new psychoactive substances (NPS) are "having a dramatic and destabilising effect in many of our prisons".272 The growing use of NPS is leading to bullying, debt and medical emergencies requiring hospitalisation.²⁷³

More than a third (37%) of men, and 31% of women reported that it was easy to get drugs in their prison.²⁷⁴

The number of incidents where NPS drugs were found in prisons in England and Wales has jumped from 136 in 2011 to 4,261 in 2015—a rise of more than 30 times.²⁷⁵

In September, following a pilot in 34 prisons, nationwide mandatory testing for specified psychoactive substances was introduced in all prisons.²⁷⁶

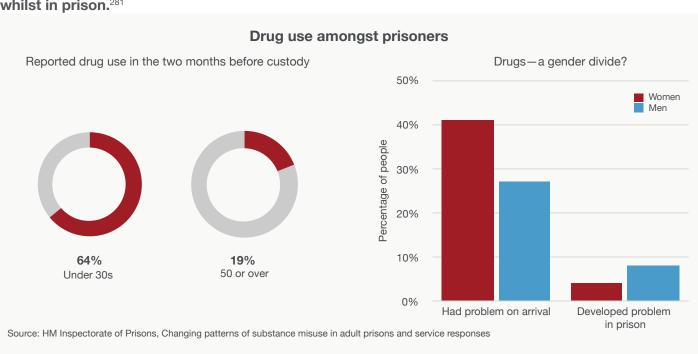
There were 58 deaths in prison that occurred between June 2013 and January 2016, where the prisoner was known, or strongly suspected, to have been using NPS before their death. 39 of these were self-inflicted.²⁷⁷

There have been reports of prisoners, including at least one case where a man died, being given 'spiked' cigarettes. This was done by others who wanted to test new batches as a way of gauging the effect before taking it themselves.278

Lower rates of drug use were reported by people who spent more than ten hours a day out of their cells-13% compared with 19%.279

Inspectors have highlighted the importance of both peer and family support to reduce supply and demand of drugs in prisons—however many have inadequate peer support, and most offered no family support.280

9% of people reported that they had been pressured to give away their prescribed medication whilst in prison.²⁸¹



 ²⁷² HM Chief Inspector of Prisons (2016) Annual Report 2015–16, London: The Stationery Office
 273 HM Chief Inspector of Prisons (2015) Annual Report 2014–15, London: The Stationery Office

²⁷⁴ HM Chief Inspector of Prisons (2016) Annual Report 2015–16, London: The Stationery Office 275 Smith, H. (2016) Press Association, 'Seizure of former legal highs in prisons has rocketed in last five years', London: PA

²⁷⁶ Ministry of Justice (2016) Prison safety and reform, London: Ministry of Justice

²⁷⁷ Newcomen, N. (2016) Prisons and Probation Ombudsman speech to the NOMS learning day on New Psychoactive Substances (NPS), available at http://www.ppo.gov.uk/wp-content/uploads/2016/09/PPO NPS-speech-Newbold-Revel-23.09.16.pdf

²⁷⁸ Prisons and Probation Ombudsman (2015) Learning lessons bulletin: New psychoactive substances, London: PPO

²⁷⁹ HM Inspectorate of Prisons (2015) Changing patterns of substance misuse in adult prisons and service responses, London: HMIP

²⁸¹ Ibid.

10% of women and 6% of men in prison reported that they had developed a problem with using prescription medication meant for other people whilst in prison.²⁸²

Four in ten women (41%) reported that they had a problem with drugs on arrival in prison compared to over a quarter of men (27%).²⁸³

Cannabis is the most commonly reported drug used before going into prison, followed by cocaine. Of those who reported taking drugs before prison 38% had taken cannabis and 29% had taken cocaine.²⁸⁴

NPS use before going into prison was low relative to other substances with 6% reporting they had taken Spice/Black Mamba and 5% for other legal highs. Prisoners who said that they had used NPS in the community before going into prison had generally used it with other drugs or with illicit medication.²⁸⁵

15% of men and 14% of women in prison are serving sentences for drug offences.²⁸⁶

66% of women and 38% of men in prison report committing offences to get money to buy drugs.²⁸⁷

Nearly half of women in prison report having committed offences to support someone else's drug use.²⁸⁸

37% of women and 25% of men reported attending an accredited drugs programme whilst in prison – 52% of women and 33% of men reported receiving some form of addiction treatment whilst in prison.²⁸⁹

31% of people in prison receiving treatment for opioid addition were on a detox programme. Many people are not eligible to complete a structured drug treatment programme as their time in custody is not long enough.²⁹⁰

Alcohol

In nearly half (47%) of all violent crimes the victim believed the offender or offenders to be under the influence of alcohol.²⁹¹

70% said they had been drinking when they committed the offence for which they were in prison. 38% of people surveyed in prison believed that their drinking was a big problem.²⁹²

Women are nearly twice as likely to say they have a problem with alcohol on arrival to prison than men (30% against 16%).293

One in five men said that it was easy to get alcohol in their prison—four times the level amongst women in prison.²⁹⁴

58% of people surveyed said they had been offered support for their alcohol problems inside prison. However, only 22% found this support 'very helpful'.295

Only 40% of people surveyed were informed of help available for their drinking problems on release.296

²⁸² HM Chief Inspector of Prisons (2016) Annual Report 2015–16, London: The Stationery Office

²⁸³ HM Inspectorate of Prisons (2015) Changing patterns of substance misuse in adult prisons and service responses, London: HMIP

²⁸⁴ Ihid

²⁸⁶ Table 1.2b. Ministry of Justice (2016) Offender management statistics quarterly: April to June 2016, London: Ministry of Justice

²⁸⁷ Light, M. et al. (2013) Gender differences in substance misuse and mental health amongst prisoners, London: Ministry of Justice 288 Ibid.

²⁸⁹ Light, M. et al. (2013) Gender differences in substance misuse and mental health amongst prisoners, London: Ministry of Justice 290 Hansard HC, 5 January 2015, written question 219264

²⁹¹ Table 3.10, Office for National Statistics (2015) Focus on Violent Crime and Sexual Offences: Year ending March 2015, London: Office for National Statistics

²⁹² Alcohol and Crime Commission (2014) The Alcohol and Crime Commission Report, London: Addaction

²⁹³ HM Chief Inspector of Prisons (2016) Annual Report 2015–16, London: The Stationery Office

²⁹⁴ Ibid.

²⁹⁵ Alcohol and Crime Commission (2014) The Alcohol and Crime Commission Report, London: Addaction

²⁹⁶ Ibid.

Mental health

There is currently insufficient data to identify how many people are remanded in custody pending a psychiatric report, how many are assessed as having a mental health problem, and how many are so unwell that they require transferring out of custody for treatment.

An independent review, conducted by the former Home Office minister, Lord Bradley (The Bradley Report, 2009) called for adequate community alternatives to prison for vulnerable people. Lord Bradley's review heard evidence that 2,000 prison places per year could be saved if a proportion of eligible, short-term prisoners who committed offences while experiencing mental health problems were given appropriate community sentences.

Lord Bradley further called for all police custody suites and criminal courts to have access to liaison and diversion services. The government committed to invest in these services to identify and, where appropriate, divert people with mental health problems, learning disabilities and other support needs away from the criminal justice system and into treatment and care.

By April 2015 the government had invested £75m in liaison and diversion services. There is now 53% population coverage of liaison and diversion services across England, which will rise to 75% by 2018.

26% of women and 16% of men said they had received treatment for a mental health problem in the year before custody.²⁹⁷

25% of women and 15% of men in prison reported symptoms indicative of psychosis.²⁹⁸ The rate among the general public is about 4%.²⁹⁹

Suicide rates are significantly higher in custody than amongst the general population. In 2015 the rate of self-inflicted deaths amongst the prison population was 120 per 100,000 people, amongst the general population it is 10.8 per 100,000 people.³⁰⁰

70% of people who died from self-inflicted means whilst in prison had already been identified with mental health needs. However, the Prisons and Probation Ombudsman (PPO) found that concerns about mental health problems had only been flagged on entry to the prison for just over half of these people.³⁰¹

The PPO's investigation found that nearly one in five of those diagnosed with a mental health problem received no care from a mental health professional in prison.³⁰²

The PPO also found that no mental health referral was made when it should have been in 29% of self-inflicted deaths where mental health needs had already been identified.303

Inspectors found that many prisons had gaps in primary mental health care, in particular, an absence of counselling services.304

73% of transfers from prison to secure hospitals under the Mental Health Act in 2015–16 took more than 14 days, the Department of Health's expectation.³⁰⁵

In half of the prisons inspected in 2015–16, patients waited too long to be transferred to NHS mental health units, and were often left to languish in segregation units for extended periods.³⁰⁶

9,093 people have been referred for mental health treatment since the start of liaison and diversion services in England. 13% were detained under the Mental Health Act and 3% were admitted to a mental health hospital.307

²⁹⁷ Ministry of Justice (2013) Gender differences in substance misuse and mental health amongst prisoners, London: Ministry of Justice

²⁹⁹ Wiles, N., et al. (2006) Self-reported psychotic symptoms in the general population, The British Journal of Psychiatry, 188: 519-526

³⁰⁰ Table 2, Ministry of Justice (2016) Safety in custody statistics quarterly update to June 2016, London: Ministry of Justice. and Office for National Statistics (2016) Suicides in the United Kingdom, 2014 Registrations, Newport: Office for National Statistics

³⁰¹ Prisons and Probation Ombudsman (2016) Prisoner mental health, London: PPO

³⁰³ Ibid.

³⁰⁴ HM Chief Inspector of Prisons (2015) Annual Report 2014-15, London: The Stationery Office

³⁰⁵ House of Commons written question 52459, 14 November 2016 306 HM Chief Inspector of Prisons (2016) Annual Report 2015–16, London: The Stationery Office

³⁰⁷ House of Commons written question 27917, 26 February 2016

Disability and health

Disability and mobility needs within the prison population are both severe and commonplace. The House of Commons Justice Committee found that prisoners risk being isolated by a physical environment and regime which they cannot access. They recommended that older and disabled prisoners should no longer be held in institutions which are not able to meet their needs, or are unsuitable environments.

By law, prison governors must make reasonable adjustments to ensure that people with disabilities have full and equal access to a prison's regime, including health care, education and visits.

However, HM Inspectorate of Prisons found that prisoners with a disability continue to report reduced access—including education or vocational training, access to the library, gym, exercise and association compared to prisoners without a disability.

Since April 2013, NHS England became responsible for commissioning of all health services. Healthcare is a devolved responsibility in Wales.

The Care Act 2014 means that local authorities now have a duty to assess and give care and support to people who meet the threshold for care and are in prisons and probation hostels in their area.

Disability

36% of prisoners are estimated to have a physical or mental disability. This compares with 19% of the general population.308

11% have a physical disability, 18% have a mental disability and 7% have both. 309

However, inspectors regularly found that disabled prisoners are not reliably identified.³¹⁰

The needs of many people requiring help or reasonable adjustments are not being met. The removal of Disability Liaison Officers in many prisons has also affected care.311

Over half of people with a disability said they felt 'extremely alone' during their first days in prison (55%)—compared with around a third (36%) of people without a disability.³¹²

They also felt more 'worried and confused' when they arrived (60%)—compared with 42% of people without a disability.³¹³

Prisoners with disabilities are more negative about many key aspects of prison life.³¹⁴

More than half of prisoners with a disability report feeling unsafe (56%) – 45% said they'd been victimised by other prisoners.³¹⁵

More than two-fifths (44%) of prisoners with a disability said they had been victimised by staff—a fifth said they were threatened or intimidated by staff.316

Seven in 10 prisoners with a disability report having an emotional or mental health problem compared with a quarter of people without a disability.³¹⁷

More than twice as many disabled prisoners (11%) reported that they had developed a problem with using prescription medication meant for other people whilst in prison than people without a disability (5%).318

³⁰⁸ Ministry of Justice (2012) Estimating the prevalence of disability amongst prisoners: results from the Surveying Prisoner Crime Reduction (SPCR) survey, London: Ministry of Justice

³¹⁰ HM Chief Inspector of Prisons (2015) Annual Report 2014-15, London: The Stationery Office

³¹² Ministry of Justice (2012) Estimating the prevalence of disability amongst prisoners: results from the Surveying Prisoner Crime Reduction (SPCR) survey, London: Ministry of Justice

³¹³ Ibid.
314 HM Chief Inspector of Prisons (2016) Annual Report 2015–16, London: The Stationery Office

³¹⁶ Ibid. 317 Ibid.

³¹⁸ Ibid.

Health in prison

A quarter of prisoners with a disability said they had harmed themselves at some point during their life (24%)—compared with 9% of people without a disability.³¹⁹

40% of prisoners with a disability said they had attempted suicide at some point during their life compared with 15% of people without a disability.³²⁰

Nearly one in five children (19%) held in young offender institutions said they had a disability.³²¹

Boys with disabilities were more likely to say they'd been victimised by other boys and staff, and felt unsafe at some time, including on their first night.³²²

Health

The majority of health services for prisoners continued to be of a reasonably good standard according to inspectors. However in some prisons staff shortages continue to lead to late or missed appointments, cancelled external health appointments, and inpatient therapeutic support cut short.³²³

Only just over a quarter of men (28%) and women (27%) said it was easy to see a doctor.³²⁴

Seven in 10 women report currently taking medication, compared with just under half (48%) of men.325

Approximately four times as many people in prisons smoke than in the general population.³²⁶

Smoking was banned in all prisons in Wales in January 2016. Four early adopter sites in England (HMPs Exeter, Channings Wood, Dartmoor and Erlestoke) introduced a ban in March.³²⁷

Only 30% of prisoners said they went to the gym three or more times a week.³²⁸ In some prisons, sessions were often cancelled because of staff shortages.

The Prisons and Probation Ombudsman found that end of life care is not universally good in prisons. Over a quarter of prisoners in their sample of foreseeable deaths had no palliative care plan, support for families was variable, and greater efforts could have been made to obtain temporary or compassionate release to allow prisoners to die with dignity in the community.329

People can apply for compassionate release if they have a life expectancy of less than three months, are bedridden or severely incapacitated.

The number of people released for compassionate reasons is low—between 2009 and 2013, 45 people were released.³³⁰

Only 13 out of 78 people considered for compassionate release were granted release -26 died while the decision was pending.331

³¹⁹ Ministry of Justice (2012) Estimating the prevalence of disability amongst prisoners: results from the Surveying Prisoner Crime Reduction (SPCR) survey, London: Ministry of Justice 320 Ibid

³²¹ HM Inspectorate of Prisons (2016) Children in Custody 2015–16, London: HM Stationery Office 322 Ibid.

³²³ HM Chief Inspector of Prisons (2016) Annual Report 2015–16, London: The Stationery Office

³²⁴ Ibid.

³²⁶ Public Health England (2015) Health & justice report 2014, London: PHE

³²⁷ Ministry of Justice website, accessed on 2 October 2015, available at https://www.gov.uk/government/speeches/smoking-in-prisons

³²⁸ HM Chief Inspector of Prisons (2016) Annual Report 2015–16, London: The Stationery Office

³²⁹ Prisons and Probation Ombudsman (2013) Learning from PPO Investigations: End of life care, London: Prisons and Probation Ombudsman

³³¹ Prisons and Probation Ombudsman (2013) Learning from PPO Investigations: End of life care, London: Prisons and Probation Ombudsman

REHABILITATION AND RESETTLEMENT

Reoffending

Reoffending by all recent ex-prisoners costs the economy between £9.5 and £13 billion annually. As much as three quarters of this cost can be attributed to former short-sentenced prisoners—some £7–10bn a year.332

Just half (52%) of prisoners surveyed thought they had done something, or that something had happened while in prison, that would make them less likely to reoffend.333

Prison has a poor record for reducing reoffending -46% of adults are reconvicted within one year of release. For those serving sentences of less than 12 months this increases to 60%.334

48% of women are reconvicted within one year of leaving prison. This rises to 61% for sentences of less than 12 months and to 78% for women who have served more than 11 previous custodial sentences.³³⁵

Nearly seven in 10 children (69%) sent to prison are reconvicted within a year of release—This rises to 77% for those serving sentences of less than 12 months. 336

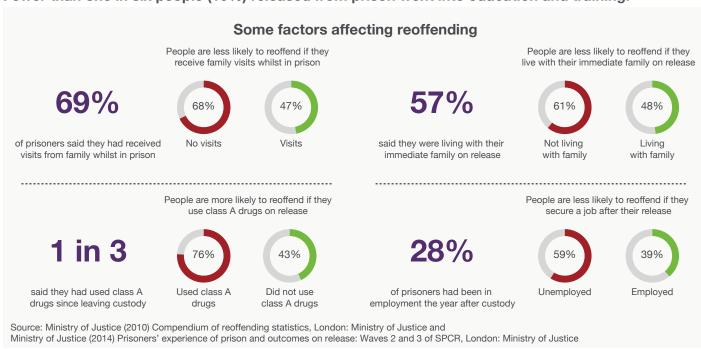
Short prison sentences are less effective than community sentences at reducing reoffending. People serving prison sentences of less than 12 months had a reoffending rate seven percentage points higher than similar offenders serving a community sentence—they also committed more crimes.³³⁷

Nearly all prisoners (97%) said they wanted to stop offending. When asked what would be important in stopping them, most said a job (68%) and a place to live (60%).338

40% of prisoners said that support from their family, and 36% said seeing their children, would help them stop reoffending.339

People are less likely to reoffend if they have a qualification -45% were reconvicted within a year compared with 60% with no qualifications.340

Fewer than one in six people (16%) released from prison went into education and training.³⁴¹



332 National Audit Office (2010) Managing offenders on short custodial sentences, London: The Stationery Office 333 HM Chief Inspector of Prisons (2012) Annual Report 2011-12, London: The Stationery Office

³³⁴ Tables C1a and C2a, Ministry of Justice (2016) Proven reoffending statistics quarterly. January to December 2014, London: Ministry of Justice 335 Table 6.07, 6.09 and 6.10, Ministry of Justice (2016) Women and the criminal Justice system 2015, London: Ministry of Justice

³³⁶ Table C1b and Index disposal tool, Ministry of Justice (2016) Proven reoffending statistics quarterly: January to December 2014, London: Ministry of Justice 337 Ministry of Justice (2013) 2013 Compendium of re-offending statistics and analysis, London: Ministry of Justice

³³⁸ Ministry of Justice (2010) Compendium of reoffending statistics, London: Ministry of Justice

³³⁹ Ministry of Justice (2012) Prisoners' childhood and family backgrounds: Results from the Surveying Prisoner Crime Reduction (SPCR) longitudinal cohort study of prisoners, London: Ministry

³⁴⁰ Ministry of Justice (2012) The pre-custody employment, training and education status of newly sentenced prisoners, London: Ministry of Justice

³⁴¹ Table 11, Ministry of Justice (2015) National Offender Management Service annual report 2014-15: Management information addendum, London: Ministry of Justice

Purposeful activity

Purposeful activity includes education, work and other activities to aid rehabilitation whilst in prison.

However, fewer than half (44%) of prisons received a positive rating from inspectors in 2015-16 for purposeful activity work.³⁴²

Time out of cell is very limited in local prisons and young adult prisons. Three in 10 people in locals and nearly four in 10 people in young adult prisons said they spent less than 10 hours a day out of their cells.343

In 10 of the 34 adult male prisons inspected in 2015-16 there were not enough activity places to ensure all prisoners could access education or vocational training throughout the week. 21 of the prisons failed to fill their available places due to a combination of staff shortages, poor allocation processes and the failure of staff to challenge late or non-attendance.³⁴⁴

The quality of learning, employment and training advice provided by the National Careers Service was good in just over half the prisons inspected in 2015–16. The quality of advice was rarely linked with effective partnership with employers for opportunities on release.³⁴⁵

Education

Half (51%) of people entering prison were assessed as having literacy skills expected of an 11 year old³⁴⁶—over three times higher than in the general adult population (15%).³⁴⁷

But prison education standards are deteriorating. Almost three-quarters of prisons inspected by Ofsted were judged as requiring improvement or inadequate for learning and skills.³⁴⁸

Inspectors reported that "learning and skills in prisons and young offender institutions are not being prioritised by many prison governors, and as a result, standards that were previously low have further declined."349

101,600 adults participated in education in the 2014–15 academic year—an increase of nearly 7% on 2013-14.350

The number of people achieving level 1 or 2 qualifications (GCSE level) has plummeted—falling by 37% in English and 34% in Maths between the 2011–12 and 2014–15 academic years.351

Only 200 people achieved a level 3 qualification (AS and A Level equivalent) in the 2014–15 academic year via mainstream prison learning—a third of the number seen the year before and 1,000 fewer people than in 2011–12.352

The number of people in prison studying for an Open University degree has fallen by 37% since **2010.**³⁵³

Many people are also studying for qualifications below what they already have. 43% of prisoners with a previous degree and 41% of prisoners with A-levels took level 1 qualifications whilst there, whilst 70% with a previous degree and 68% with A-levels took qualifications at level 2.354

349 Ibid.

³⁴² HM Chief Inspector of Prisons (2016) Annual Report 2015–16, London: The Stationery Office

³⁴³ Ibid

³⁴⁵ Ibid.

³⁴⁶ Skills Funding Agency (2015) OLASS English and maths assessments: participation 2014/15, London: SFA

³⁴⁷ Figure 1.1, Department for Business Innovation and Skills (2012) The 2011 Skills for Life Survey: A Survey of Literacy, Numeracy and ICT Levels in England, London: BIS 348 Ofsted (2015) The Annual Report of Her Majesty's Chief Inspector of Education, Children's Services and Skills 2014/15, Manchester: Ofsted

³⁵⁰ Skills Funding Agency (2016) Further education and skills: statistical first release June 2016, London: SFA

³⁵¹ Skills Funding Agency (2015) OLASS: participation and achievement by equality and diversity & English and maths Level: 2010/11 to 2014/15, London: SFA 352 Table 10.2, Skills Funding Agency (2016) Further education and skills: statistical first release October 2016, London: SFA

³⁵³ Allison, E. and Sloan, A. (2015), Prison education still at the back of the class, as Gove takes new course, Guardian online, available at http://www.theguardian.com/education/2015/aug/04/michael-gove-prison-education-justice-secretary-jail

³⁵⁴ Taylor, C (2014) Brain Cells: Third Edition, Surrey: Prisoners' Education Trust

Prisoners' Education Trust provide grants to fund educational courses or learning materials.

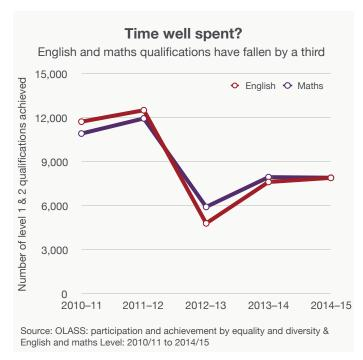
The Ministry of Justice found that one year reoffending rates were a quarter lower (six to eight percentage points) for people who were awarded grants than those in a matched group who did not.355

Over 100 prisons in England & Wales have Virtual Campus, a secure IT platform which provides education, training and employment resources to people in prison—however its ongoing use is limited. A review of prison education found that of nearly 30,000 recorded users only 10,000 had logged in to use it and nearly half of these were simply to register as a new user.³⁵⁶



An average of 9,300 prisoners are working in the public prison estate, and a further 1,700 are

working in private prisons. They worked for a total of 16 million hours in 2015–16.357



Inspectors found that in too many prisons, work remains mundane, repetitive and is rarely linked to resettlement objectives. The skills that people had developed whilst in prison often went unrecorded and so failed to help their employment prospects on release.³⁵⁸

The National Offender Management Service aims to increase the number of employed prisoners to at least 18,000 by 2021.359 Even at that higher number, only around 20% of the prison population would be employed.

A Ministry of Justice survey of prisoners found that only 53% reported having had paid work in prison. Nearly one in three worked as cleaners. 360

Training

Prisoners who attend vocational training in prison are more likely to secure employment shortly after release³⁶¹—a view endorsed by Ofsted.³⁶²

The government has announced plans to introduce a Prisoner Apprenticeship Pathway to offer prisoners opportunities that will count towards the completion of a formal apprenticeship on **release.** The first people are expected to begin in 2017.³⁶³

National Grid offender training and employment programme works with people coming to the end of their sentences and provides training and a job on release for those selected. The Programme is linked with over 20 prisons and over 2,000 prisoners have completed the scheme which has a reoffending rate of less than 7%.364

Timpson actively recruit ex-offenders to work for them. It has set up a full-time training facility at HMP Liverpool and the women's prison HMP New Hall. It runs a scheme at Forest Bank for shoe repairs and Thorn Cross for DVD transfers. It also employs prisoners on release on temporary licence (ROTL) who work in the day and return to prison in the evening.³⁶⁵

³⁵⁵ Ministry of Justice (2015) Justice Data Lab Re-offending Analysis: Prisoners' Education Trust, London: Ministry of Justice 356 Coates, S. (2016) Unlocking Potential: A review of education in prison, London: Ministry of Justice

³⁵⁷ Table 5 and 6, Ministry of Justice (2016) Annual NOMS Digest 2015/16, London: Ministry of Justice 358 HM Chief Inspector of Prisons (2016) Annual Report 2015–16, London: The Stationery Office

³⁵⁹ Ministry of Justice (2012) National Offender Management Service Annual Report 2011/12: Management Information Addendum, London: Ministry of Justice 360 Hopkins, K., and Brunton-Smith, I. (2014) Prisoners' experience of prison and outcomes on release: Waves 2 and 3 of SPCR, London: Ministry of Justice 361 Brunton-Smith, I. and Hopkins, K (2014) The impact of experience in prison on the employment status of longer-sentenced prisoners after release, London: Ministry of Justice 362 Ofsted (2014) The report of Her Majesty's Chief Inspector of Education, Children's Services and Skills 2013/14: Further education and skills, London: The Stationery Office

³⁶³ Ministry of Justice (2016) Prison safety and reform, London: Ministry of Justice

³⁶⁴ National Grid website, accessed on 2 September 2015, http://www2.nationalgrid.com/UK/Young-Offender-Programme/

The Clink Charity operates restaurants, which are open to the public, at HMPs High Down, Cardiff, Brixton, and the women's prison HMP Styal, in partnership with the prison service. It offers prisoners the chance to gain experience and qualifications in the food and hospitality industry, with mentoring and guidance to find full-time employment, and provide resettlement support upon release. Research by the Ministry of Justice showed a 41% reduction in the likelihood of re-offending and a lower frequency of reoffences.366

Lendlease, through their charitable trust Be Onsite, work with London prisons to provide training and employment opportunities in the construction industry. Be Onsite works with people whilst on ROTL and after completing their prison sentence. People are employed directly by Be Onsite in order to help overcome the difficulty that many construction workers are self employed.

Halfords, in response to the increasing popularity of cycling has opened a bike repair workshop at **HMP Onley.** The workshop provides training to prisoners before they can progress to ROTL with the aim of full time employment on release. This has proved sufficiently successful that there are plans to open a second workshop at HMP Drake Hall.

Peer-support

There has been an increase in the use of peer mentors. Inspectors noted "Prisoners often prefer support from their peers to other formal or professional sources of support, and peers are often easier to access, making them a more readily available source of support."367

Roles they fulfil include providing practical and emotional support; acting as representatives to highlight issues and concerns amongst their peers to staff; de-escalating tensions between prisoners to prevent violence or bullying; and coaching or guiding those learning a new skill or preparing for release.

St Giles Trust offers training and a recognised qualification in advice and guidance to prisoners and ex-offenders in 33 prisons. 192 people qualified as peer advisors and 4,644 people were helped by them in 2015.368

The Toe by Toe reading plan run by the Shannon Trust enables prisoners to act as peer mentors to support other prisoners who are learning to read. 85% of learners surveyed felt their reading skills were improving.³⁶⁹

47% of male local prisons and 75% of open prisons surveyed said they provide opportunities for peer drug support. Only one of the seven prisons for women which responded said they provided this.³⁷⁰

The Samaritans' Listener Scheme is active in almost every prison across the UK. At the end of 2015 there were 1,803 active Listeners in place—with 1,523 Listeners trained during 2015. Listeners play an invaluable role in making prisons safer by being there for other prisoners who might be struggling to cope; helping them to talk about their worries and try to find a positive way forward. Listeners were contacted more than 89,752 times during 2015.371

Release on Temporary Licence (ROTL)

ROTL can play an important part in helping people to prepare for release, particularly those who are serving long sentences. Following a full risk assessment, it allows people to take responsibility, and reconnect with the world they will be released in. People may take part in work and volunteering, reestablish contact with their families and try to find accommodation-factors which contribute to their safe management and supervision in the community on release.

6,757 people were granted ROTL in 2015.372

³⁶⁶ Ministry of Justice (2016) Justice Data Lab analysis: Re-offending behaviour after participation in the Clink Restaurant training programme, London: Ministry of Justice

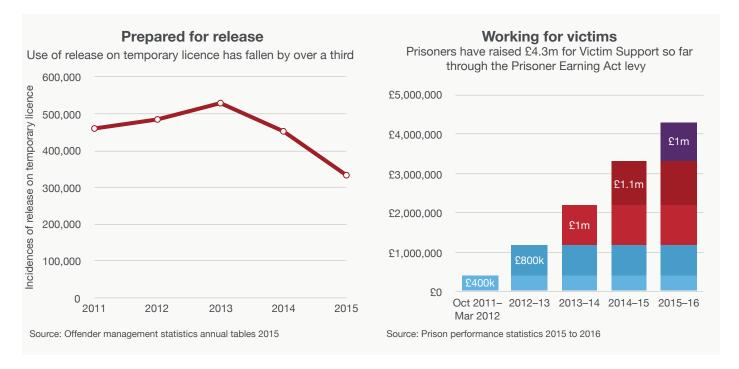
³⁶⁷ HM Chief Inspector of Prisons (2015) Annual Report 2014-15, London: The Stationery Office

³⁶⁸ St Giles Trust (2016) Annual review 2016, London: St Giles Trust

³⁶⁹ Shannon Trust website, accessed on 4 November 2016, available at http://www.shannontrust.org.uk/our-work/our-achievements/

³⁷⁰ Clinks (2011) Service User Involvement: A Review of service user involvement in prisons and probation trusts, London: Clinks

³⁷² Table A3.7, Ministry of Justice (2016) Offender management statistics prison releases 2015, London: Ministry of Justice



In 99.95% of cases ROTL is completed successfully.³⁷³ In 2012, just 26 cases involved the prisoner being arrested on suspicion of committing an offence.³⁷⁴

Despite this, new restrictions on ROTL have seen a 40% drop in its use in the last two years. At the time restrictions were introduced the success rate was 99.93%.375

Almost two-thirds (65%) of voluntary and private sector providers of ROTL placements surveyed said they had seen a decrease in ROTL—with some organisations reporting that their ROTL placements had "completely stopped" or become "almost impossible".376

During 2015-16, there were a total of 1,467 people, on average only 335 per month, working out of the prison on licence.³⁷⁷

They paid £247 per month on average to the Prisoners' Earnings Act levy—the equivalent of nearly 30% of their net earnings.³⁷⁸

£4.3m has been paid to Victim Support since the introduction of the levy in October 2011.379

Home Detention Curfew (HDC)

HDC allows people to live outside of prison, providing they do not breach strict conditions, to help prepare them for life on release. Only people serving sentences of between three months and under four years are eligible.

There were 8,608 releases on HDC in 2015.380

This was just over a quarter (26%) of people who were eligible to be released—and half the level a decade ago.381

7% of releases on HDC resulted in a person being recalled to custody in 2015.382

The government has announced plans to pilot the use of GPS tagging, including for people eligible for HDC, to see whether approval rates for HDC can be increased.³⁸³

374 Ministry of Justice (2014) Statistical Notice: Releases on temporary licence, 2012, London: Ministry of Justice

379 Ibid.

381 Ibid.

Table A3.6i, Ibid.

³⁷⁵ Table Á3.7, Ministry of Justice (2016) Offender management statistics prison releases 2015, London: Ministry of Justice 376 Prison Reform Trust and Clinks (2016) Inside Out: The role of the voluntary and private sector in providing opportunities for rehabilitation for people on temporary release, London: Clinks 377 Ministry of Justice (2016) Prison performance statistics 2015 to 2016, London: Ministry of Justice

³⁸⁰ Table A3.5, Ministry of Justice (2016) Offender management statistics prison releases 2015, London: Ministry of Justice

³⁸³ National Offender Management Service (2016) Electronic monitoring global positioning system guidance, London: Ministry of Justice

Resettlement

74,713 people were released from prison in the year to June 2016. The majority (46%) were serving a sentence of six months or less, and nearly a third (32%) were sentenced to between one and four years.³⁸⁴

Some people are entitled to receive a discharge grant to help them on release—however this has remained fixed at £46 since 1997. Thousands more prisoners are ineligible, including those released from remand, fine defaulters and people serving less than 15 days.385

Employment

For many, having a criminal conviction is a barrier to leading a law-abiding life on release. The Rehabilitation of Offenders Act 1974 gives people with spent convictions and cautions the legal right not to disclose them when applying for most jobs.

Only one in four (27%) people had a job to go to on release from prison.³⁸⁶

Only 12% of employers surveyed said that they had employed somebody with a criminal record in the past three years.³⁸⁷

One in five employers (19%) said they excluded or were likely to exclude them from the recruitment process.388

Just 18% of people leaving prison and referred to the Work Programme have found a job which they have held for six months or more. 389 Of these, more than a third (37%) have subsequently gone back to Jobcentre Plus.390

More than half of people released from prison were claiming out-of-work benefits one month after release—two-fifths were still claiming benefits after two years.³⁹¹

Accommodation

Entitlement to housing benefit stops for all sentenced prisoners expected to be in prison for more than 13 weeks. This means that many prisoners have very little chance of keeping their tenancy open until the end of their sentence and lose their housing.

One in 10 people (11%) released from custody in 2014–15 had no settled accommodation. 392 Inspectors have said that the figures are "misleading" as "they do not take into account the suitability or sustainability of the accommodation."393

37% of prisoners said they needed help with their accommodation on release—only 22% reported getting it.394

Financial exclusion

Almost three-quarters of prisoners surveyed said finance, benefits and debt were a very significant **need on release**—second only to accommodation.³⁹⁵

Debts included social fund loans, court fines, money owed to families and friends, catalogue or mobile phone companies, and rent. Debts were often made worse by time in prison, for example when direct debits were not stopped or when tenancies were not closed.³⁹⁶

More than four in five former prisoners surveyed said their conviction made it harder to get insurance and four-fifths said that when they did get insurance, they were charged more. The inability to obtain insurance can prevent access to many forms of employment or self-employment.³⁹⁷

³⁸⁴ Table 3.1, Ministry of Justice (2016) Offender management statistics quarterly, April to June 2016, London: Ministry of Justice 385 Prison Service Instruction 72/2011 Discharge, Annex B

³⁸⁶ Table 8, Ministry of Justice (2015) National Offender Management Service annual report 2014/15: Management Information Addendum. London: Ministry of Justice

³⁸⁷ Chartered Institute of Personnel and Development (2010) Disadvantaged Groups in the Labour Market, London: CIPD

³⁸⁹ Table 2.8, Department for Work and Pensions (2016) Work programme official statistics to June 2016, London: DWP

³⁹⁰ Department for Work and Pensions, Stat-Xplore website, accessed on 7 November 2016, available at https://stat-xplore.dwp.gov.uk/ 391 Ministry of Justice (2014) Experimental statistics from the 2013 MoJ /DWP /HMRC data share: Linking data on offenders with benefit, employment and income data, London: Ministry of Justice

³⁹² Table 10, Ministry of Justice (2015) NOMS Annual Report 2014/15: Management Information Addendum, London: Ministry of Justice

³⁹³ Criminal Justice Joint Inspection (2014) Resettlement provision for adult offenders: Accommodation and education, training and employment. London: HMIP

³⁹⁴ Brunton-Smith, I. and Hopkins, K. (2014) Prisoners' experience of prison and outcomes on release: Waves 2 and 3 of SPCR, London: Ministry of Justice

³⁹⁵ Figure C.5, Meadows, L. et al (2010) Investigating the Prisoner Finance Gap across four prisons in the North East, London: DWP

³⁹⁷ Bath, C., and Edgar, K. (2010) Time is Money: Financial responsibility after prison. London: Prison Reform Trust

Family

Family and friends are the most important factor in enabling successful resettlement on release. Despite this, inspectors found no evidence that families were involved in sentence planning, even when a person said they were relying on them for support after release.³⁹⁸

Furthermore, no-one routinely monitors the parental status of prisoners in the UK or systematically identifies children of prisoners, where they live or which services they are accessing. Where this information is collected, it is patchy and not always shared.

More than double the number of children are affected by parental imprisonment than divorce in the family.399 Approximately 200,000 children in England and Wales had a parent in prison at some point in 2009.400

While prisons do not regularly record whether people have children under the age of 18, half (52%) of those surveyed by inspectors in 2015–16 reported that they did.401

Nearly one in five (19%) young adults (18–20 years old) surveyed said they had children under 18 **years old.** This compares to 4% of the general population who are young fathers.⁴⁰²

One in ten children in young offender institutions told inspectors that they had children themselves.403

Women are often held further away from their families, making visiting difficult and expensive. The average distance is 64 miles, but many are held considerably further away. 404 The government has committed to build and open five new community prisons for women to help to address this. 405

40% of people surveyed said that support from their family, and 36% said that seeing their children, would help them to stop reoffending. Women (51%) were more likely than men (39%) to say that getting support from their family would help them.⁴⁰⁶

Reoffending rates are 21 percentage points higher for people who said they had not received family visits whilst in prison compared to those who had. 407

Only around a third of prisoners said they had been helped by staff to maintain family ties. Inspectors found that "support for rebuilding and maintaining family ties remained inconsistent and in many cases limited to visits, letters and telephone calls". 408

Most people were in contact with their family while in custody—either by letter (91%), telephone (88%) or through visits (70%).409

However, nearly half (44%) of people said they had problems sending or receiving mail—and over a quarter (26%) had problems accessing telephones.⁴¹⁰

The cost of making a telephone call from prison is expensive. A 30 minute call during the working week to a landline costs £2.75 and for mobiles is £6.12.411

Only three in ten prisoners reported that it was easy or very easy for family to visit them at their current prison—16% said they did not receive visits.412

Two-thirds of families said their debts had increased since the imprisonment of their relative. The same proportion of former prisoners felt that their debts had worsened during their sentence. 413

³⁹⁸ Criminal Justice Joint Inspection (2014) Resettlement provision for adult offenders: Accommodation and education, training and employment, London: HM Inspectorate of Prisons

³⁹⁹ Office for National Statistics (2011) Divorces in England and Wales 2009, Fareham: Office for National Statistics 400 Ministry of Justice (2012) Prisoners' childhood and family backgrounds, London: Ministry of Justice

⁴⁰¹ HM Inspectorate of Prisons (2016) Life in prison: contact with families and friends, London: HMIP

⁴⁰² Ministry of Justice (2012) Prisoners' childhood and family backgrounds, London: Ministry of Justice

⁴⁰³ HM Inspectorate of Prisons (2016) Children in Custody 2015–16, London: HM Stationery Office 404 Women in Prison (2015) State of the estate – Women in Prison's report on the women's custodial estate (2nd edition), London: Women in Prison

⁴⁰⁵ Ministry of Justice (2016) Prison safety and reform, London: Ministry of Justice 406 Ministry of Justice (2012) Prisoners' childhood and family backgrounds, London: Ministry of Justice

⁴⁰⁷ Brunton-Smith, I. and Hopkins, K. (2014) Prisoners' experience of prison and outcomes on release: Waves 2 and 3 of SPCR, London: Ministry of Justice

⁴⁰⁸ HM Chief Inspector of Prisons (2015) Annual Report 2014-15, London: The Stationery Office

⁴⁰⁹ Brunton-Smith, I. and Hopkins, K. (2014) Prisoners' experience of prison and outcomes on release: Waves 2 and 3 of SPCR, London: Ministry of Justice

⁴¹⁰ HM Inspectorate of Prisons (2016) Life in prison: contact with families and friends, London: HMIP

⁴¹¹ HM Inspectorate of Prisons (2016) Life in prison: Earning and spending money, London: HMIP

⁴¹³ Bath, C. and Edgar, K. (2010) Time is Money: Financial responsibility after prison, London: Prison Reform Trust

OTHER UK PRISON SYSTEMS

Scotland

The Scottish Government is taking forward an ambitious prison reform programme which includes increasing the use of community sentences; reducing the use of short term custodial sentences and remand; and improving the reintegration of individuals from custody to community.

Following the introduction of legislation against the presumption of custodial sentences of less than three months in 2010, the Scottish Government has consulted on extending this further "with the aim of using prison primarily for those individuals who have committed serious offences and those cases involving issues of public safety." It is now considering the submissions to the consultation.

The Scottish Government is also working to develop and roll out a new model for community justice from April 2017. Proposals for greater use of electronic monitoring and alcohol tagging have been recommended by a specially commissioned working group.

The Scottish Government has committed to reducing the number of women in prison and has set a target of 230 women across the new women's estate. A new national 80-place unit for women will be built at HMP Cornton Vale along with five community custodial units, holding 20 women each, across Scotland to allow them to be closer to their communities and maintain contact with their families.

Use of custody

On 18 November 2016 the total population of people in custody in Scotland stood at 7,482.414 33,626 people entered custody in 2013–14.415

The prison population is falling—slowly. An average of 7,675 people were in custody during 2015–16, 56 fewer people than the year before, and the lowest level since 2007–08.416

Over one-third of the adult male general population, and nearly one-tenth of adult women is likely to have at least one criminal conviction.⁴¹⁷

Scotland has one of the highest imprisonment rates in western Europe - 142 people in prison per 100,000 of the population. England and Wales have an imprisonment rate of 147 per 100,000, France 103 per 100,000 and Germany 78 per 100,000.418

13% of people sentenced by the courts were given a custodial sentence in 2014–15.419

Prison sentences are getting longer. The average length of a custodial sentence in 2014–15 was over nine months (285 days)—56 days longer than in 2005–06.420

There is a statutory presumption against prison sentences of less than three months—unless a court considers that no other method of dealing with the person is appropriate.⁴²¹ However, they still accounted for nearly three in 10 custodial sentences given in 2014–15.422

The number of people on remand remains high—accounting for 19% of the prison population compared with 11% in England and Wales. An average of 1,494 people were in prison on remand in 2015–16, down slightly from 1,525 the year before.⁴²³

The cost of imprisonment continues to rise. It costs an average of £34,399 per prison place—an increase of nearly £2,500 in the last three years.424

⁴¹⁴ Scottish Prison Service website, accessed on 25 November 2016, available at http://www.sps.gov.uk/Corporate/Information/SPSPopulation.aspx

⁴¹⁵ Table A.8, The Scottish Government (2015) Prison statistics Scotland: 2013–14, Edinburgh: The Scottish Government
416 Scottish Prison Service (2016) Annual report and accounts 2015–16, Edinburgh: SPS and Scottish Prison Service (2015) Annual report and accounts 2014–15, Edinburgh: SPS and HM Chief

Inspector of Prisons for Scotland (2016) Annual report 2015–16, Edinburgh: HMIPS
417 The Scottish Government (2013) Discussion Paper on the Rehabilitation of Offenders Act 1974, Edinburgh: The Scottish Government

⁴¹⁸ International Centre for Prison Studies website, accessed on 25 November 2016, available at http://www.prisonstudies.org/highest-to-lowest/prison_population_rate?field_region_taxonomy_tid=14

⁴¹⁹ Table 9, The Scottish Government (2016) Criminal proceedings in Scotland 2014–15, Edinburgh: The Scottish Government

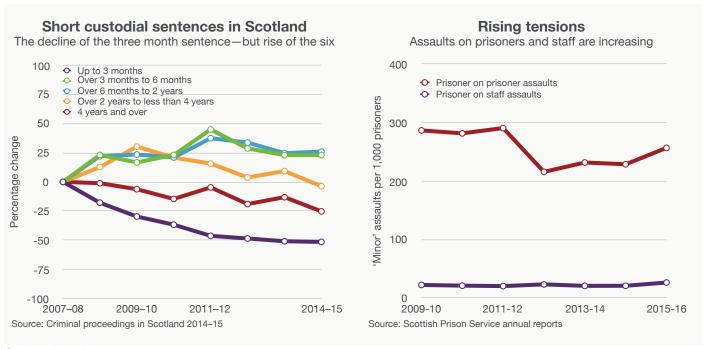
⁴²⁰ Table 10(c), Ibid.

⁴²¹ The Criminal Justice and Licensing (Scotland) Act 2010

⁴²² Table 10(a), The Scottish Government (2016) Criminal proceedings in Scotland 2014–15, Edinburgh: The Scottish Government

⁴²³ Appendix 3, Scottish Prison Service (2016) Annual report and accounts 2015–16, Edinburgh: SPS; Annual report and accounts 2014–15, Edinburgh: SPS; and Table 1.1, Ministry of Justice (2016) Offender management statistics quarterly: April to June 2016, London: Ministry of Justice

⁴²⁴ Scottish Prison Service (2016) Annual report and accounts 2015–16, Edinburgh: SPS and Scottish Prison Service (2013) Annual report and accounts 2012–13, Edinburgh: SPS



Safety in prisons

There have been 141 deaths in custody in the last five years—with 25 so far in 2016. 58 of these deaths are still under investigation.⁴²⁵

In over a quarter of deaths (28%) in the last five years investigations have concluded that they were self-inflicted.426

There was a 12% increase in recorded prisoner on prisoner assaults in 2015–16 on the year before. Serious assaults also rose by 20%.427

There were 202 assaults on staff in 2015–16, a rise of a quarter on the year before. 428

More than four in 10 people (43%) reported using illegal drugs whilst in prison.⁴²⁹

People in prison

84% of people entering prison to serve a sentence in 2013–14 were there for non-violent offences.⁴³⁰

Nearly one in three men (29%) and over a quarter of women (26%) reported they had been in care as a child.431

Women in prison

The women's prison population in Scotland increased by 38% since 2003-04.432 However, there are signs that this is starting to slowly decline, with a slight decrease in the last year. On average 404 women were held in prison during 2015–16.433

Women in prison are more likely to be there on remand than men (25% compared to 18%).⁴³⁴ Only around 30% of women on remand go on to receive a custodial sentence. 435

Remand accounts for nearly two-thirds (64%) of all receptions of women into prison. There were 1,805 receptions on remand by women in 2013-14.436

⁴²⁵ Scottish Prison Service website, Deaths in Prison Custody, available at http://www.sps.gov.uk/Corporate/Information/PrisonerDeaths.aspx

⁴²⁶ Ibid.

⁴²⁷ Scottish Prison Service (2016) Annual report and accounts 2015-16, Edinburgh: SPS

⁴²⁸ Ibid.

⁴²⁹ Scottish Prison Service (2015) Prisoner survey 2015, Edinburgh: SPS

⁴³⁰ Table A.11, The Scottish Government (2015) Prison statistics Scotland: 2013–14, Edinburgh: The Scottish Government

⁴³¹ Scottish Prison Service (2016) Women in custody 2015, Edinburgh: SPS
432 Table A.1, The Scottish Government (2015) Prison statistics Scotland: 2013–14, Edinburgh: The Scottish Government and Table 1, Prison statistics Scotland: 2012–13

⁴³³ Appendix 2, Scottish Prison Service (2016) Annual report and accounts 2015–16, Edinburgh: SPS and Scottish Prison Service (2015) Annual report and accounts 2014–15, Edinburgh: SPS

⁴³⁴ Table A.1, The Scottish Government (2015) Prison statistics Scotland: 2013-14, Edinburgh: The Scottish Government Commission on Women Offenders (2012) Commission on Women Offenders Final Report: Edinburgh, The Scottish Government

⁴³⁶ Table A.8, The Scottish Government (2015) Prison statistics Scotland: 2013–14, Edinburgh: The Scottish Government

Other UK prison systems

A third of women (34%) reported being drunk at the time of their offence—a quarter reported that it affected their ability to hold down a job. 437

A higher proportion of women commit 'crimes of dishonesty' than men-15% of proven offences by women were for acquisitive crimes compared with 11% of men's. 438

10% of women reported having served more than ten sentences in prison. 439

97 pregnant women have been held in prison in Scotland since 2012—nearly a third (32%) were on remand.440

30 children have been born in prison in Scotland since 2012.441

Children and young adults

There were 550 young people (under 21) in prison on average in 2013–14. The number of young people in prison has fallen by 45% since 2008–09.442

There were 78 children (under 18) in prison as of June 2013.443

Just four custodial sentences were imposed on children under the age of 16 in 2014–15.444

Over half (55%) of young people were under the influence of drugs at the time of their offence (compared to 39% adults). One-in-five (19%) committed their offence to get money to buy drugs.⁴⁴⁵

Six in 10 young people reported being drunk at the time of their offence (compared to 41% adults).446

A third of young people reported being in care as a child.⁴⁴⁷

A quarter of boys said they had no qualifications. Over half (56%) said that they were 'often' excluded from school and four in 10 (37%) said that they had 'often' attended a Children's Panel. 448

Rehabilitation and resettlement

44% of people released from custody are reconvicted within a year—rising to 59% for men and 63% for women with more than 10 previous convictions.449

Only three in 10 prisoners had accessed services while in prison to help them prepare for release. Of those who accessed services, 68% had sought advice about housing and 46% about employment. 450

Three in 10 (29%) of prisoners surveyed said they didn't know where they would be living on release.451

Fewer than a quarter (24%) of prisoners surveyed said that they had received help with their drug addiction during their sentence.452

693 people on average were held in prison in 2013–14 following recall from supervision or licence nearly double the number in 2004-05.453

⁴³⁷ Scottish Prison Service (2016) Women in custody 2015, Edinburgh: SPS

⁴³⁸ Tables 6(a) and 6(b), The Scottish Government (2016) Criminal proceedings in Scotland 2014–15, Edinburgh: The Scottish Government

⁴³⁹ Scottish Prison Service (2016) Women in custody 2015, Edinburgh: SPS
440 Scottish Prison Service (2016) Freedom of Information request, FQ 15274 available at http://www.sps.gov.uk/FreedomofInformation/FOI-3879.aspx 441 Ibid

⁴⁴² Table A.1, The Scottish Government (2015) Prison statistics Scotland: 2013–14, Edinburgh: The Scottish Government 443 Table A.4. Ibid.

⁴⁴⁴ Table 11, The Scottish Government (2016) Criminal proceedings in Scotland 2014–15, Edinburgh: The Scottish Government 445 Scottish Prison Service (2016) Young people in custody 2015, Edinburgh: SPS

⁴⁴⁷ Ibid.

⁴⁴⁸ Scottish Prison Service (2013) Prisoner Survey 2013: Male young offenders, Edinburgh: SPS

⁴⁴⁹ Table 8 and 10, The Scottish Government (2016) Reconviction rates in Scotland: 2013–14 offender cohort, Edinburgh: The Scottish Government

⁴⁵⁰ Scottish Prison Service (2015) Prisoner survey 2015, Edinburgh: SPS

⁴⁵¹ Ibid.

⁴⁵³ Table A1. The Scottish Government (2015) Prison statistics Scotland: 2013–14. Edinburgh: The Scottish Government

Northern Ireland

March 2016 saw the end of the formal prison reform programme, with 36 of the 40 recommendations made by the Prison Review Team completed. However, the process of reform continues, with the Northern Ireland Prison Service committing to a reform programme lasting 10 years or more—focusing on effective leadership; purposeful activity opportunities; equality of outcomes for prisoners, with a more diverse workforce; improving accommodation; and a strong relationship with healthcare.

The murder of the prison officer Adrian Ismay following a terrorist attack in March 2016 brings into sharp focus the very real threats that staff face, and the impact that attacks and intimidation could have on the delivery of reforms.

At HMP Maghaberry, a new 360 cell block is scheduled to open in early 2019. A separate high security facility is also planned on the same site but is awaiting business case approval.

The £150m redevelopment at HMP Magilligan is awaiting business case approval and expected to take nine years to deliver.

Plans to build a new women's prison on the site of HMP Magilligan are unlikely to happen for the foreseeable future.

Use of custody

On 18 November 2016 the total population of people in custody in Northern Ireland stood at 1,530— 55 fewer people than the previous year.⁴⁵⁴

The number of people entering prison continues to fall, with 4,757 receptions during 2015-3% fewer than the year before.⁴⁵⁵

However, the number of people entering prison for fine default is once again on the rise. Numbers had initially fallen following a Judicial Review, yet 456 people went to prison in 2015 for failure to pay a fine—up from 139 in 2014.456

The imprisonment rate for Northern Ireland is 80 per 100,000 of the population. England and Wales have an imprisonment rate of 147 per 100,000, France has a rate of 103 per 100,000 and Germany has a rate of 78 per 100,000.457

The proportion of sentences resulting in custody is increasing. In 2010, 9% of people convicted were sentenced to custody, by 2015 this had risen to 12%. The proportion receiving suspended sentences has also risen from 11% to 15%.458

Northern Ireland continues to hold a high proportion of people in prison on remand compared with other countries. It currently holds nearly a quarter (24%) on remand compared with 11% in England and Wales, and 19% in Scotland. 459

Remand accounted for more than half (55%) of all receptions into prison in 2015, with 2,633 receptions in total. 398 people on average were held in prison on remand—the fourth successive annual fall.460

The average cost per prisoner place continues to fall from historically high levels—costing £57,643 per year in 2015–16, down from £73,732 in 2010.461

http://www.prisonstudies.org/highest-to-lowest/prison_population_rate?field_region_taxonomy_tid=14 458 Table 6c, Department of Justice (2015) Court Prosecutions, Conviction and Out of Court Disposals Statistics for Northern Ireland 2015, Belfast: Department of Justice and Table 6c,

Department of Justice (2014) Northern Ireland Conviction and Sentencing Statistics 2010–2012, Belfast: Department of Justice 459 Table 1, Crone, E. (2016) The Northern Ireland prison population 2015 and 2015/16, Belfast: Department of Justice; Table 1.1, Ministry of Justice (2016) Offender management statistics quarterly: April to June 2016, London: Ministry of Justice; and Appendix 3, Scottish Prison Service (2016) Annual report and accounts 2015–16, Edinburgh: SPS; Annual report and accounts

2014–15, Edinburgh: SPS

⁴⁵⁴ Northern Ireland Prison Service, situation report for 18 November 2016, accessed on 25 November 2016, available at

https://www.justice-ni.gov.uk/articles/weekly-situation-reports-october-2015 455 Table 7, Crone, E. (2016) The Northern Ireland prison population 2015 and 2015/16, Belfast: Department of Justice 456 Ibid.

⁴⁵⁷ International Centre for Prison Studies website, accessed on 25 November 2016, available at

⁴⁶⁰ Table 1 and 7, Crone, E. (2016) The Northern Ireland prison population 2015 and 2015/16, Belfast: Department of Justice
461 Northern Ireland Prison Service (2016) Northern Ireland Prison Service annual report and accounts 2015–16, Belfast: Department of Justice and Committee for Justice (2014) Prison Service Reform and Management of Drugs Misuse: Northern Ireland Prison Service, Belfast: Northern Ireland Assembly

Safety in custody

During 2015–16 there were two deaths in custody—both at Maghaberry prison, with one appearing to be self-inflicted. 462 There have been a further two deaths at the prison in November, less than two weeks apart.⁴⁶³ A review of vulnerable people in custody has been announced following the deaths.⁴⁶⁴

During 2013-14 there were a total of 96 assaults - a 10% rise on the previous year. 67 occurred at Maghaberry, 23 at Hydebank Wood and six at Magilligan. There was however a change in recording practices for assaults in 2013.465

Ambulances were called out 1,100 times to prisons during the last three years—the equivalent of once a day. Over 80% of the calls were made from HMP Maghaberry. 466

Half of prisoners reported feeling unsafe at some time during their time in custody. 42% reported they had been bullied and of those that had, 19% reported the incident, 23% did not.467

Inspectors have raised concerns about the availability of drugs within prisons. "They have been responsible for a number of deaths in custody and other serious incidents, and are a cause of a significant proportion of the bullying which takes place. This is true both for illicit and prescription drugs".468

Almost one in 10 prisoners (8%) reported they had developed a problem with drugs since coming into prison.469

Treatment and conditions

Ongoing staff shortages at Maghaberry prison are still a problem. Despite the implementation of a core day, which allows prisoners in full-time work to spend over nine hours a day out of their cell, there are frequent restrictions to regimes—although there are signs this is decreasing. 470

Catholic prisoners are more negative about their experience in prison than Protestants. The Inspectorate has repeatedly called for prisons to do more to understand and address this.⁴⁷¹

At least ten people were held in solitary confinement in HMP Maghaberry for over 100 days each in 2015—four were held for over a year and in one case a prisoner was held for five years.⁴⁷²

People in prison

Almost 40% of prisoners reported that they had a problem with drugs when they came into prison—31% with prescription drugs.⁴⁷³

44% of prisoners reported having a problem with alcohol when they came into prison.⁴⁷⁴

A total of 67% of all prisoners are on prescribed medication—80% at Maghaberry, 58% at Magilligan and 38% at Hydebank Wood Young Offender's Centre. The levels of prescribing reflect the fact that prisoners tend to have poorer physical and mental health than the general population.⁴⁷⁵

34% of prisoners entering prison have a literacy ability, and 51% have a numeracy ability, at a level broadly equated to that expected of a nine year old. 476

9% of the prison population are foreign nationals—Nearly two-thirds (63%) are on remand.477

- 462 The Prisoner Ombudsman for Northern Ireland (2016) Annual report 2015–16, Belfast: The Prisoner Ombudsman for Northern Ireland
- 463 Kilpatrick, C. (2016) Belfast Live, 'Prisoner dies at maximum security Maghaberry Prison', available at http://www.belfastlive.co.uk/news/belfast-news/prisoner-dies-maximum-security-maghaberry-12181868
- 464 Belfast Telegraph, 'Review of vulnerable prisoners in wake of suicide and self-harm incidents', available at http://www.belfasttelegraph.co.uk/news/northern-ireland/review-of-vulnerable-prisoners-in-wake-of-suicide-and-selfharm-incidents-35232881.html
- 465 Committee for Justice (2014) Prison service reform and management of drugs misuse: Northern Ireland Prison Service, Belfast: Northern Ireland Assembly 466 McCracken, N., (2016) The Detail, 'Over a thousand ambulance call outs to Northern Ireland's prisons', available at
- http://www.thedetail.tv/articles/an-ambulance-a-day-at-northern-ireland-s-prisons
 467 Criminal Justice Inspection Northern Ireland (2014) The safety of prisoners held by the Northern Ireland Prison Service, Belfast: CJINI
- 468 Ibid.
- 470 Criminal Justice Inspection Northern Ireland (2016) Report on an announced inspection of Maghaberry Prison, Belfast: CJINI
- 471 lbid. and Criminal Justice Inspection Northern Ireland (2015) Report on an unannounced inspection of Magilligan Prison, Belfast: CJINI
- 472 McCracken, N., (2016) The Detail, 'Major concerns over long-term solitary confinement in Northern Ireland prisons', available at http://www.thedetail.tv/articles/a-prison-within-a-prison-northern-ireland-inmates-held-for-years-in-solitary-confinement
- 473 Criminal Justice Inspection Northern Ireland (2014) The safety of prisoners held by the Northern Ireland Prison Service, Belfast: CJINI
- 474 Ibid.
- 475 Ibid.
- 476 Northern Ireland Prison Service (2014) Building for the future—Northern Ireland Prison Service estate strategy, Belfast: Department of Justice
- 477 Northern Ireland Prison Service (2016) Analysis of NIPS prison population from 01/07/2015 to 30/09/2016, Belfast: Department of Justice

Women in prison

On 18 November 2016 there were 53 women in prison in Northern Ireland.⁴⁷⁸

Women accounted for 7% of receptions into prison in 2015.479

Receptions to prison increased by 5% in 2015 for women on the year before—men's fell by 4%. This was due to growing numbers of women defaulting on fines (from 7 in 2014 to 53 in 2015).⁴⁸⁰

Over three-quarters of women (76%) entering prison to serve a sentence are there for non-violent offences. The majority are there for theft or criminal damage.⁴⁸¹

More than half of women surveyed at Ash House, Northern Ireland's only women's prison, said they had felt unsafe at some time. Inspectors said that this was likely to have been because of the complex mix of the population, which includes young men on the same site, and the availability of drugs.⁴⁸²

Six in 10 women in prison surveyed said they had children under the age of 18. A third said it was difficult or very difficult for family and friends to visit, a further quarter (24%) said they didn't receive visits.⁴⁸³

Children and young adults

163 children (aged 10–17) entered custody in 2015–16, the lowest number for seven years. On average 26 children were held in custody.⁴⁸⁴

The vast majority (88%) were boys—only 19 girls entered custody in 2015–16.485

Most children in custody are there on remand—accounting for over half (54%) of the population. 486

Nearly three in 10 children in custody (29%) were in care.⁴⁸⁷

Inspectors have raised concerns that children are being inappropriately placed in custody at times of crisis when no alternative accommodation is available—at a cost of around £9.3m per year.⁴⁸⁸

155 young adults (aged 18–20) entered custody in 2015 to serve a sentence—a drop of 38% in the last two years.⁴⁸⁹

More than a third of young adults entering Hydebank Wood had literacy problems and over half had numeracy difficulties.⁴⁹⁰

Six in 10 (61%) said they had felt unsafe at some time—over a quarter (27%) told inspectors they currently felt unsafe. Inspectors were critical that "indicators of violence were not accurate enough and the secure college was not monitoring or analysing them sufficiently." 491

Rehabilitation and resettlement

42% of adults released from custody went on to reoffend within a year. More than half (55%) of those who reoffended had done so within the first three months of release; over three-quarters (78%) had within six months.⁴⁹²

Of the 35 children released from custody, 31 committed a proven reoffence—26 reoffended within the first four months.⁴⁹³

⁴⁷⁸ Northern Ireland Prison Service, situation report for 16 October 2015, accessed on 26 October, available at https://www.dojni.gov.uk/articles/weekly-situation-reports-october-2015

⁴⁷⁹ Table 7, Crone, E. (2016) The Northern Ireland prison population 2015 and 2015/16, Belfast: Department of Justice

⁴⁸⁰ Ibid. 481 Table 11. Ibid.

⁴⁸² National Preventive Mechanism (2016) Report on an unannounced inspection of Ash House, Hydebank Wood women's prison, Belfast: Criminal Justice Inspection Northern Ireland

⁴⁸⁴ Table 1 and Figure 1 data, O'Neill, N. (2016) Youth Justice Agency annual workload statistics 2015/16, Belfast: Youth Justice Agency

⁴⁸⁵ Table 9, Ibid.

⁴⁸⁶ Table 1, Ibid. 487 Table 12, Ibid.

⁴⁸⁸ Criminal Justice Inspection Northern Ireland (2015) An announced inspection of Woodlands Juvenile Justice Centre, Belfast: CJINI

⁴⁸⁹ Table 8, Crone, E. (2016) The Northern Ireland prison population 2015 and 2015/16, Belfast: Department of Justice 490 Department of Justice website, accessed on 6 August 2015, available at

http://www.northernireland.gov.uk/index/media-centre/news-departments/news-doj-april-2015/news-doj-130415-new-prison-college.htm

⁴⁹¹ National Preventive Mechanism (2016) Report on an unannounced inspection of Hydebank Wood secure college, Belfast: Criminal Justice Inspection Northern Ireland 492 Table 8 and 2b, Duncan, L. (2016) Adult and youth reoffending in Northern Ireland (2013/14 cohort), Belfast: Department of Justice

⁴⁹³ Table 8 and 2c, Ibid.



SUPPORT OUR WORK: BECOME A FRIEND

The Prison Reform Trust needs and values support from people who share our aims of achieving a just, humane and effective prison system in the UK. We do not accept government funding and rely entirely on voluntary donations.

To become a Friend of the Prison Reform Trust and pledge an annual gift, please fill in this form and return it to: **Prison Reform Trust, Freepost ND6125, London EC1B 1PN.**

N.B. Serving prisoners can receive copies of our publications for free on request.

Your details	
Name	
Address	
Postcode	
Telephone	
Email	
Tick here	to receive our electronic newsletter with updates on developments in prison reform
Annual gift	to the Prison Reform Trust
Please select o	ne of the following methods of payment for your annual gift. Tick here if you are a UK taxpayer
and you would	like PRT to reclaim Gift Aid on your gifts.
Cheque n	nade payable to "Prison Reform Trust" is enclosed
(amount: 9	£10 / £25 / £50 / £100 / £250 / other: £).
Credit/de	bit card. Please charge £10 / £25 / £50 / £100 / £250 / other: £ to this card
Card no.	Security code
Start date	Expiry date Issue no.
Signature	Date
Standing	order
Standing	Order Form
_	ank, 34 Moorgate, London, EC2R 6PL
	95–74 Account no: 38661068 Name: Prison Reform Trust (Reg. charity 1035525)
	to PRT DO NOT SEND TO YOUR BANK
	ger, Bank/Building Society
	of branch
	rison Reform Trust £ monthly / quarterly / annually,
starting on	(day) / (month) / (year) until further notice.
My account n	number is: Sort code is:
Signed	Date
J. J J J.	



Prison Reform Trust publications and briefings

Unjust Deserts: Imprisonment for Public Protection	2010
Out of Trouble: Punishing Disadvantage, a profile of children in custody	2010
Time is Money: financial responsibility after prison	2010
Seen and Heard: supporting vulnerable children in the youth justice system	2010
Double Trouble: Black, Asian and minority ethnic offenders' experiences of resettlement	2010
Into the Breach: the enforcement of statutory orders in the youth justice system	2011
Time Well Spent: A practical guide to active citizenship and volunteering in prison	2011
Reforming Women's Justice: report of the Women's Justice Taskforce	2011
Last Resort? Exploring the reduction in child imprisonment 2008–11	2011
Public want offenders to make amends	2011
Care—a stepping stone to custody?	2011
No Way Out? A briefing paper on foreign national women in prison in England and Wales	2012
Old Enough to Know Better? A briefing on young adults in the criminal justice system	2012
Fair Access to Justice?: Support for vulnerable defendants in the criminal courts	2012
Out for Good: Taking responsibility for resettlement	2012
Prisoner Rehabilitation: the work of the All Party Parliamentary Penal Affairs Group	2012
Fatally Flawed: has the state learned from the deaths of children and young people in prison?	2012
Turning young lives around: How health and justice services can respond to children with mental health problems and learning disabilities who offend	2012
Making the Difference: the role of adult social care services in supporting vulnerable offenders	2013
Reducing women's imprisonment action pack	2013
Talking Justice: Where do you stand? and Talking Justice: What can I do?	2013
Through the Gateway: How computers can transform rehabilitation	2013
Mental health and learning disabilities in the criminal courts: Information for magistrates, district judges and court staff	2013
Brighter Futures: Working together to reduce women's offending	2014
Punishment without purpose	2014
Working it Out: Employment for women offenders	2015
Inside Out: Release on temporary licence and its role in promoting effective resettlement and rehabilitation	2015
Strangeways 25 years on: Achieving fairness and justice in our prisons	2015
Transforming Lives: Reducing women's imprisonment	2015
Sentencing of Mothers: Improving the sentencing process and outcomes for women with dependent children	2015
Deep Custody: Segregation units and close supervision centres in England and Wales	2015
Relative Justice: the experiences and views of family members of people with particular needs in contact with criminal justice and liaison and diversion services	2015
Joint Enterprise: Righting a wrong turn?	2016
Social care or systematic neglect? Older people on release from prison	2016
Home truths: housing for women in the criminal justice system	2016
Connections: A review of learning from the Winston Churchill Memorial Trust prison reform fellowships	2016
Leading change: the role of local authorities in supporting women with multiple needs	2016
Inside Out: The role of the voluntary and private sector in providing opportunities for rehabilitation for people on temporary release	2016
In Care, Out of Trouble: How the life chances of children in care can be transformed by protecting them from unnecessary involvement in the criminal justice system—An independent review chaired by Lord Laming	2016



Prison Reform Trust 15 Northburgh Street London EC1V 0JR 020 7251 5070 www.prisonreformtrust.org.uk prt@prisonreformtrust.org.uk

For more information about the Bromley Briefings Prison Factfile contact Alex Hewson: alex.hewson@prisonreformtrust.org.uk